CHARLESTON COUNTY LIBRARY, A COMPONENT UNIT OF CHARLESTON COUNTY, SOUTH CAROLINA

BASIC FINANCIAL STATEMENTS AND REQUIRED SUPPLEMENTARY INFORMATION

YEAR ENDED JUNE 30, 2016

CHARLESTON COUNTY LIBRARY (A Component Unit of Charleston County, South Carolina) YEAR ENDED JUNE 30, 2016 Charleston, South Carolina

CONTENTS

| NDEPENDENT AUDITORS' REPORT | 1 – 3 |
|---|---------|
| REQUIRED SUPPLEMENTARY INFORMATION (UNAUDITED) | |
| Management's Discussion and Analysis | 4 – 14 |
| BASIC FINANCIAL STATEMENTS | |
| Government-wide Financial Statements | |
| Statement of Net Position | 15 |
| Statement of Activities | 16 |
| Non-Governmental Discretely Presented Component Unit | |
| Statement of Financial Position (December 31, 2015) | 17 |
| Statement of Activities (Year Ended December 31, 2015) | 18 |
| Fund Financial Statements | |
| Balance Sheet – Governmental Funds | 19 |
| Reconciliation of the Balance Sheet – Governmental Funds to the Statement of Net Position | 20 |
| Statement of Revenues, Expenditures, and Changes in Fund Balances – Governmental Funds | 21 |
| Reconciliation of the Statement of Revenues, Expenditures, and Changes in Fund Balances – Governmental Funds to the Statement of Activities | 22 |
| Notes to Financial Statements | 23 – 47 |
| REQUIRED SUPPLEMENTARY INFORMATION OTHER THAN MANAGEMENT'S DISCUSSION AND ANALYSIS (UNAUDITED) | |
| Budgetary Comparison Schedule – General Fund (Budgetary Basis) | 48 |
| Notes to Budgetary Comparison Schedule – General Fund (Budgetary Basis) | 49 |
| Schedule of the Library's Proportionate Share of the Net Pension Liability South Carolina Retirement System – Last Three Years | 50 |
| Schedule of the Library's Contributions – South Carolina Retirement System – Last Ten Years | 51 |
| GOVERNMENT AUDITING STANDARDS REPORT | |
| Independent Auditors' Report on Internal Control Over Financial Reporting and on Compliance and Other Matters Based on an Audit of Financial Statements Performed in Accordance with <i>Government Auditing Standards</i> | 52 – 53 |
| Schedule of Findings and Responses | 54 |



Independent Auditors' Report

Board of Trustees *Charleston County Library, a Component Unit of Charleston County* Charleston, South Carolina

Report on the Financial Statements

We have audited the accompanying financial statements of the governmental activities, the discretely presented component unit, the major fund, and the aggregate remaining fund information of the *Charleston County Library, a Component Unit of Charleston County, South Carolina*, (the Library) as of and for the year ended June 30, 2016, and the related notes to the financial statements, which collectively comprise the basic financial statements of the Library's primary government as listed in the table of contents.

Management's Responsibility for the Financial Statements

Management is responsible for the preparation and fair presentation of these financial statements in accordance with accounting principles generally accepted in the United States of America; this includes the design, implementation, and maintenance of internal control relevant to the preparation and fair presentation of financial statements that are free from material misstatement, whether due to fraud or error.

Auditors' Responsibility

Our responsibility is to express opinions on these financial statements based on our audit. We did not audit the financial statements of Friends of the Charleston County Library, which represents 100% of the assets, net assets, and revenues of the discretely presented component unit. Those statements were audited by other auditors whose report has been furnished to us, and our opinion, insofar as it relates to the amounts included for Friends of the Charleston County Library, is based solely on the report of the other auditors. We conducted our audit in accordance with auditing standards generally accepted in the United States of America and the standards applicable to financial audits contained in *Government Auditing Standards* issued by the Comptroller General of the United States. Those standards require that we plan and perform the audit to obtain reasonable assurance about whether the financial statements are free from material misstatement. The financial statements of Friends of the Charleston County Library, the discretely presented component unit, were not audited in accordance with *Government Auditing Standards*.

An audit involves performing procedures to obtain audit evidence about the amounts and disclosures in the financial statements. The procedures selected depend on the auditor's judgment, including the assessment of the risks of material misstatement of the financial statements, whether due to fraud or error. In making those risk assessments, the auditor considers internal control relevant to the entity's preparation and fair presentation of the financial statements in order to design audit procedures that are appropriate in the circumstances, but not for the purpose of expressing an opinion on the effectiveness of the entity's internal control. Accordingly, we express no such opinion. An audit also includes evaluating the appropriateness of accounting policies used and the reasonableness of significant accounting estimates made by management as well as evaluating the overall presentation of the financial statements.

 Members
 100 S. Main Street, Suite G

 SC Association of Certified Public Accountants
 PO Box 1588 (29484)

 NC Association of Certified Public Accountants
 Summerville, SC 29483

 Members
 Summerville, SC 29483

 Division for CPA Firms, AICPA
 Anindependently owned member

RSM US Alliance provides its members with access to resources of RSM US LLP. RSM US Alliance member firms are separate and independent businesses and legal entities that are responsible for their own acts and omissions, and each are separate and independent from RSM US LLP. RSM US LLP is the U.S. member firm of RSM International, a global network of independent audit, tax, and consulting firms. Members of RSM US Alliance have access to RSM International resources through RSM US LLP but are not member firms of RSM International. Visit rsmus.com/aboutus for more information regarding RSM US LLP and RSM International. The RSM™ logo is used under license by RSM US LLP. RSM US Alliance products and services are proprietary to RSM US LLP.

Board of Trustees *Charleston County Library, a Component Unit of Charleston County* Charleston, South Carolina

We believe that the audit evidence we have obtained is sufficient and appropriate to provide a basis for our audit opinions.

Summary of Opinions

| Opinion Unit | Type of Opinion |
|--------------------------------------|-----------------|
| Governmental Activities | Unmodified |
| Discretely Presented Component Unit | Unmodified |
| Governmental Fund – General | Unmodified |
| Aggregate Remaining Fund Information | Unmodified |

Opinions

In our opinion, based on our audit and the report of other auditors, the financial statements referred to above present fairly, in all material respects, the respective financial position of the governmental activities, the discretely presented component unit, the major fund, and the aggregate remaining fund information, of the Charleston County Library, a Component Unit of Charleston County, South Carolina, as of June 30, 2016, and the respective changes in financial position for the year then ended in accordance with accounting principles generally accepted in the United States of America.

Restatement

As discussed in Note II.F. to the financial statements, in 2016 the Library corrected an understatement of capital assets. Our opinion is not modified with respect to this matter.

Other Matters

Required Supplementary Information

Accounting principles generally accepted in the United States of America require that the Management's Discussion and Analysis, Budgetary Comparison Schedule, Notes to the Budgetary Comparison Schedule, Schedule of the Library's Proportionate Share of the Net Pension Liability, and the Schedule of the Library's Contributions on pages 4-14, 48-49, and 50-51 respectively, be presented to supplement the basic financial statements. Such information, although not a part of the basic financial statements, is required by the Governmental Accounting Standards Board who considers it to be an essential part of financial reporting for placing the basic financial statements in an appropriate operational, economic, or historical context. We have applied certain limited procedures to the required supplementary information in accordance with auditing standards generally accepted in the United States of America, which consisted of inquiries of management about the methods of preparing the information and comparing the information for consistency with management's responses to our inquiries, the basic financial statements, and other knowledge we obtained during our audit of the basic financial statements. We do not express an opinion or provide any assurance on the information because the limited procedures do not provide us with sufficient evidence to express an opinion or provide any assurance.

Board of Trustees *Charleston County Library, a Component Unit of Charleston County* Charleston, South Carolina

Other Reporting Required by Government Auditing Standards

In accordance with *Government Auditing Standards*, we have also issued our report dated September 27, 2016, on our consideration of the Library's internal control over financial reporting and on our tests of its compliance with certain provisions of laws, regulations, contracts, and grant agreements and other matters. The purpose of that report is to describe the scope of our testing of internal control over financial reporting and compliance and the results of that testing and not to provide an opinion on internal control over financial reporting or on compliance. That report is an integral part of an audit performed in accordance with *Government Auditing Standards* in considering the Library's internal control over financial reporting and compliance.

Webster Rogens LLP

Summerville, South Carolina September 27, 2016

REQUIRED SUPPLEMENTARY INFORMATION (UNAUDITED)

Management of the Charleston County Library, a Component Unit of Charleston County, South Carolina, (the Library) presents the following narrative overview of the financial activities of the Library for the fiscal year ended June 30, 2016. This information should be considered in conjunction with the Library's financial statements which follow this section.

FINANCIAL HIGHLIGHTS

- The liabilities and deferred inflows of resources of the Library exceeded its assets and deferred outflows of resources at the close of the most recent fiscal year by \$9,594,027 (*deficit net position*). Of this amount, \$13,030,419 represents *negative unrestricted net position*.
- The Library implemented Governmental Accounting Standards Board (GASB) Standard No. 68, *Accounting and Financial Reporting for Pensions,* during fiscal year 2015. GASB No. 68 required the Library to record its proportionate share of the state retirement system's net pension liability. The net pension liability at June 30, 2016 of \$15,393,713 created negative net position for the Library.
- Current year activity increased the Library's total net position by \$82,828. This is due primarily to receipt of SC Education Lottery Funding, increased County appropriation, and additional pension expense related to implementation of GASB No. 68 offset by savings related to personnel vacancies.
- Net position at June 30, 2015 was restated due to a change in the capitalization of certain processing charges related to library collection items. See Note II.B. to the financial statements.
- At the close of the current fiscal year, the Library's governmental funds reported combined fund balances of \$2,163,409, an increase of \$590,128 in comparison with the prior year. Approximately 53 percent of the fund balance amount (\$1,150,027) is available for spending at the Library's discretion (*unassigned fund balance*).
- At the end of the current fiscal year, unrestricted fund balance (the total of *committed, assigned*, and *unassigned* components of *fund balance*) for the general fund was \$1,564,499, or approximately 10 percent of total general fund expenditures. Total general fund balance of \$2,055,392 was approximately 13 percent of expenditures.
- Governmental funds operating expenditures were \$908,788 less than budgeted. This was primarily due to timing of information resource acquisitions and significant personnel vacancies, including the Executive Director for five months of the fiscal year.

OVERVIEW OF THE FINANCIAL STATEMENTS

This discussion and analysis are intended to serve as an introduction to the Library's basic financial statements. The Library's basic financial statements consist of three components: government-wide financial statements, fund financial statements, and notes to the financial statements. This report also contains additional required supplementary information intended to support the basic financial statements themselves. These components are described below:

Government – Wide Financial Statements

The government-wide financial statements are designed to provide readers with a broad overview of the Library's finances in a manner similar to a private-sector business. The statements provide both short-term and long-term information about the Library's financial position which assists in assessing the Library's economic condition at the end of the fiscal year. These are prepared using the flow of economic resources measurement focus and the accrual basis of accounting. This basically means they follow methods that are similar to those used by most businesses. They take into account all revenues and expenses connected with the fiscal year, even if cash involved has not been received or paid.

The statement of net position presents financial information on all of the Library's assets, liabilities, and deferred inflows/outflows of resources with the difference reported as *net position*. Over time, increases or decreases in net position may serve as a useful indicator of whether the financial position of the Library is improving or deteriorating.

The statement of activities presents information showing how the Library's net position changed during the most recent fiscal year. All changes in net position are reported as soon as the underlying event giving rise to the change occurs, regardless of the timing of related cash flows. Thus, revenues and expenses are reported in this statement for some items that will not result in cash flows until future fiscal periods (such as earned but unused vacation leave). This statement also presents a comparison between direct expenses and program revenues for the Library.

Both of the government-wide financial statements distinguish functions of the Library that are principally supported by taxes and intergovernmental revenues (*governmental activities*) from other functions that are intended to recover all or a significant portion of their costs through user fees and charges (*business-type activities*). All of the operations of the Library are considered *governmental activities* and are supported primarily by intergovernmental revenues. The Library does not have any business-type activities.

The government-wide financial statements include not only the Library itself (known as the *primary government*), but also a legally separate non-profit organization for which the Library is financially accountable. Financial information for this component unit is reported separately from the financial information presented for the primary government itself.

Because of the nature and significance of the relationship between the Library and the Friends of the Charleston County Library (the Friends), the Friends is determined to be a discretely presented component unit within the financial statements of the Library for 2016.

The government-wide financial statements can be found immediately following this discussion and analysis.

Fund Financial Statements

A *fund* is a grouping of related accounts that is used to maintain control over resources that have been segregated for specific activities or objectives. The Library, like other state and local governments, uses fund accounting to ensure and demonstrate compliance with finance-related legal requirements. The fund financial statements focus on individual parts of the Library government, reporting the Library's operations in more detail than the government-wide statements. All of the funds of the Library are governmental funds.

Governmental funds – Governmental funds are used to account for essentially the same functions reported as *governmental activities* in the government-wide financial statements. However, unlike the government-wide financial statements, the governmental fund financial statements focus on *near-term inflows and outflows of spendable resources* as well as on the *balances of spendable resources* available at the end of the fiscal year. Such information may be useful in evaluating a government's near-term financing requirements. This approach is known as using the flow of current financial resources measurement focus and the modified accrual basis of accounting. These statements provide a detailed short-term view of the Library's finances that assists in determining whether there will be adequate financial resources available to meet the current needs of the Library.

Because the focus of governmental funds is narrower than that of the government-wide financial statements, it is useful to compare the information presented for *governmental funds* with similar information presented for *governmental activities* in the government-wide financial statements. By doing so, readers may better understand the long-term impact of the government's near-term financing decisions. Both the governmental fund balance sheet and the governmental fund statement of revenues, expenditures, and changes in fund balances provide a reconciliation to facilitate this comparison between *governmental funds* and *governmental activities*. These reconciliations are presented on the face of the governmental fund financial statements.

The Library maintains four individual governmental funds. Information is presented separately in the governmental fund balance sheet and in the governmental fund statement of revenues, expenditures, and changes in fund balances for the general fund and the other nonmajor funds.

The Library adopts an annual appropriated budget for its general fund. A budgetary comparison schedule has been provided as Required Supplementary Information to demonstrate compliance with this budget.

The governmental funds financial statements can be found immediately following the government-wide statements.

Notes to the Financial Statements

The notes provide additional information that is necessary to acquire a full understanding of the data provided in the government-wide and the fund financial statements. The notes to the financial statements can be found immediately following the fund financial statements.

Required Supplementary Information

The basic financial statements are followed by a section of required supplementary information. This section includes a budgetary comparison schedule which includes both the original and final budget of the Library along with actual results of operations. It also includes a schedule of the Library's proportionate share of the net pension liability of the South Carolina Retirement System as well as a schedule of the Library's contributions to the South Carolina Retirement System for the last ten years.

GOVERNMENT – WIDE OVERALL FINANCIAL ANALYSIS

Net Position

As noted earlier, net position may serve over time as a useful indicator of a government's financial position. In the case of the Library, liabilities and deferred inflows of resources exceeded assets and deferred outflows by \$9,594,027 (net position) at the close of the most recent fiscal year.

CHARLESTON COUNTY LIBRARY'S NET POSITION

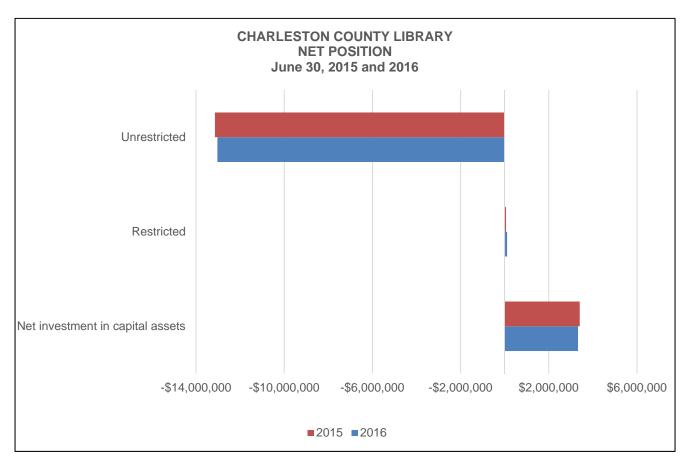
| | <u>2016</u> | | <u>2015*</u> |
|--|--|-------|--------------|
| Current and other assets | \$ 2,964,855 | \$ | 2,322,623 |
| Capital assets | 3,463,143 | | 3,571,437 |
| Total assets | 6,427,998 | | 5,894,060 |
| Deferred outflows of resources | 1,489,037 | | 1,213,208 |
| Other Liabilities | 801,446 | ; | 749,342 |
| Long-term liabilities outstanding | 1,288,374 | | 1,309,793 |
| Net pension liability | 15,393,713 | | 13,579,832 |
| Total liabilities | 17,483,533 | | 15,638,967 |
| Deferred inflows of resources | 27,529 | | 1,145,156 |
| Net position: | | | |
| Net investment in capital assets | 3,328,375 | | 3,404,654 |
| Restricted | 108,017 | • | 64,060 |
| Unrestricted | (13,030,419 |) | (13,145,569) |
| Total net position | \$ (9,594,027 |)\$ | (9,676,855) |
| * Net position was restated for fiscal year 2015 by \$554,009 due to a change Note II.B. | in capitalization of library material proces | ssing | charges. See |

By far, the largest portion of the Library's net position (135.8 percent) reflects negative unrestricted net position due to the Library's proportionate share of the net pension liability of the South Carolina Retirement System.

Net investment in capital assets (e.g., library materials, furniture, fixtures, and equipment), less any related outstanding debt that was used to acquire those assets, is included in net position. The Library uses these capital assets to provide services to citizens. Accordingly, these assets are *not* available for future spending. Although the Library's investment in capital assets is reported net of related debt, it should be noted that the resources used to repay this debt must be provided from other sources since the capital assets themselves cannot be used to liquidate these liabilities.

An additional portion, \$108,017, of the Library's net position represents resources that are subject to external restrictions on how they may be used (*restricted net position*).

At the end of the current fiscal year, the Library is unable to report positive balances in all reported categories of net position. This was due to the Library's proportionate share of the South Carolina Retirement Systems net pension liability.



The Library's overall net position increased \$82,828 from the prior fiscal year. The reasons for this overall increase are discussed in the following section.

Changes in Net Position

During the current fiscal year, net position of the Library increased \$82,828 from the prior fiscal year. This increase is equivalent to the excess of revenues over expenditures for the current fiscal year. Key elements of this increase are as follows:

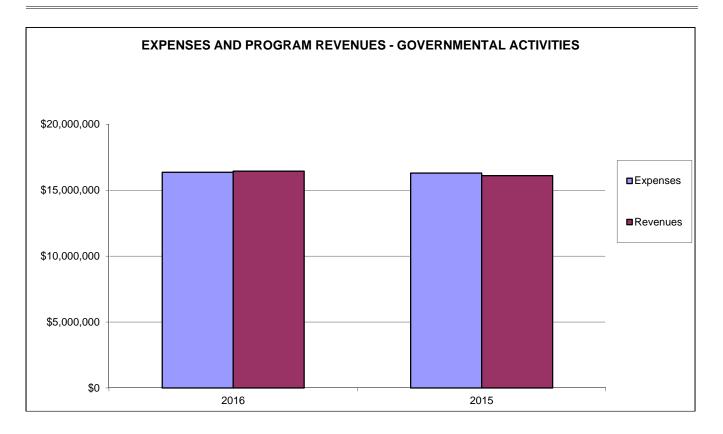
- Personnel costs increased by \$143,909 primarily due to pension expense related to the Library's proportionate share of the South Carolina Retirement Systems net pension liability offset by savings related to personnel vacancies.
- Information technology spending increased \$72,011 due to annualizing additional computer lease payments.
- Building repairs and maintenance increased \$32,995 due to costs and repairs related to aging facilities.
- Notable increases in program revenues were \$322,305 in county appropriation and \$13,876 in Education Lottery receipts from the State of South Carolina.
- Insurance proceeds of \$35,406 were received for flooding at the Poe library branch.

For the most part, increases in expenses closely paralleled inflation and growth in demand for services.

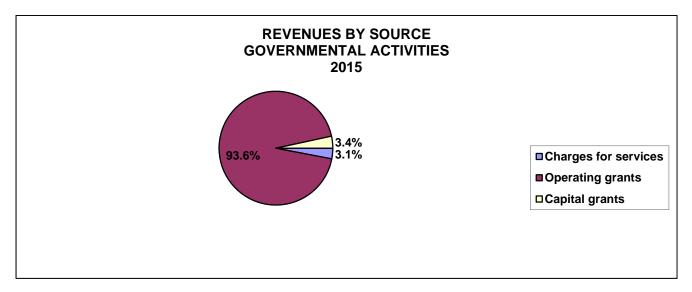
CHARLESTON COUNTY LIBRARY'S CHANGES IN NET POSITION

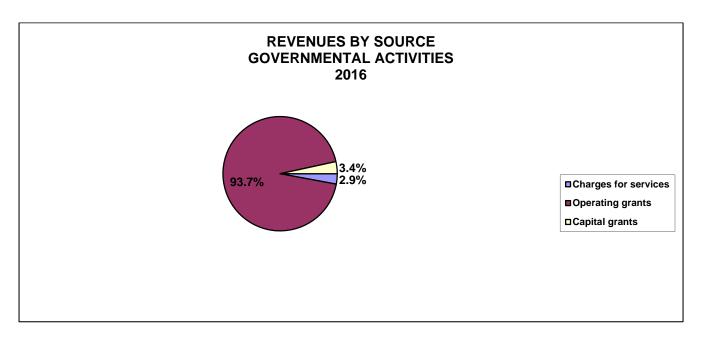
| | | <u>2016</u> | <u>2015</u> |
|---|------------------------|-----------------|----------------------|
| Revenues: | | | |
| Program revenues | | | |
| Charges for services | \$ | 479,201 | \$ 485,275 |
| Operating grants and contributions | | 15,403,716 | 15,071,240 |
| Capital grants and contributions | | 558,971 | 545,095 |
| Total revenues | | 16,441,888 | 16,101,610 |
| Expenses: | | | |
| Personnel services | | 10,965,403 | 10,821,488 |
| Purchased services and materials | | 3,669,415 | 3,741,958 |
| Depreciation | | 1,724,242 | 1,732,534 |
| Total expenses | | 16,359,060 | 16,295,980 |
| Increase (decrease) in net position | | 82,828 | (194,370) |
| Net position - beginning of year (restated) | | (9,676,855) | (9,482,485) |
| Net position - end of year | \$ | (9,594,027) | \$ (9,676,855) |
| * Purchased services and materials and depreciation were restated | for fiscal year 2015 o | due to a change | in capitalization of |

library material processing charges. See note II. B.

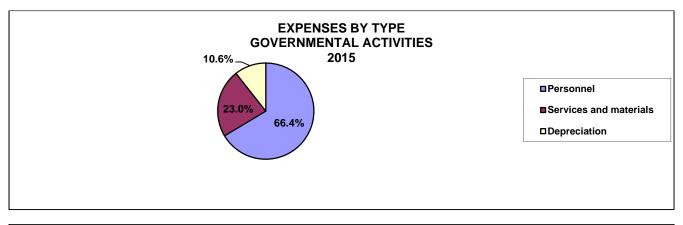


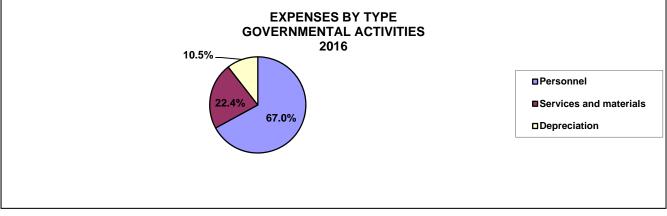
The majority of the Library's revenues is made up of operating grants from Charleston County and the State of South Carolina through the State Library. The share of revenue sources has remained consistent from year to year.





Personnel costs represent the largest share of the Library's expenses. This has remained consistent from year to year.



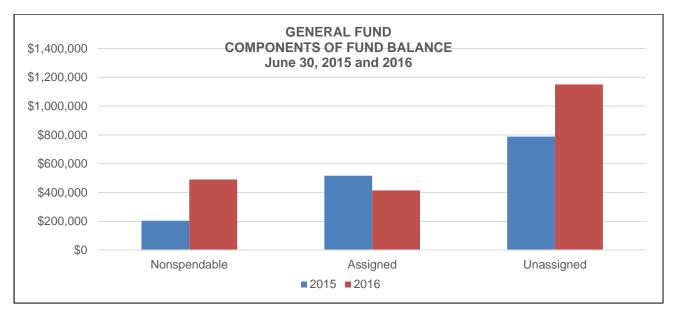


FINANCIAL ANALYSIS OF THE LIBRARY'S FUNDS

As noted earlier, the Library uses fund accounting to ensure and demonstrate compliance with finance-related legal requirements.

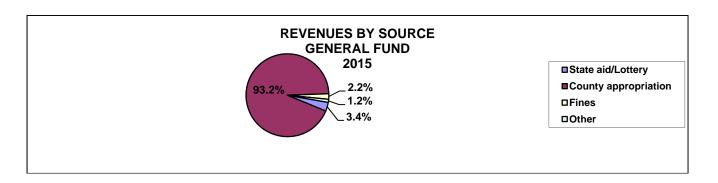
The focus of the Library's *governmental funds* is to provide information on near-term inflows, outflows, and balances of *spendable* resources. Such information is useful in assessing the Library's financing requirements. In particular, *unassigned fund balance* may serve as a useful measure of a government's net resources available for discretionary use as they represent the portion of fund balance which has not yet been limited to use for a particular purpose by either an external party, the Library itself, or a group or individual that has been delegated authority to assign resources for particular purposes by the Charleston County Library Board of Trustees.

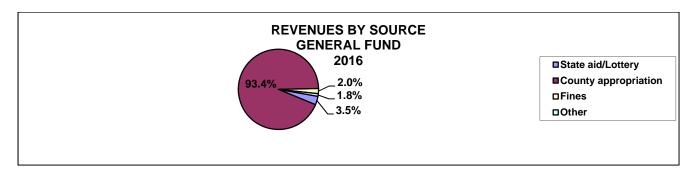
At June 30, 2016, the Library's governmental funds reported combined fund balances of \$2,163,409, an increase of \$554,722 in comparison with the prior year. Approximately 53 percent of total fund balance (\$1,150,027) constitutes *unassigned fund balance* which is available for spending at the Library Board's discretion. *Assigned fund balance* of \$414,472 represents 19 percent of the total. This is assigned to finance a portion of the fiscal year 2017 budget. *Restricted fund balance* of \$108,017 has limitations imposed by contributors and can only be used for specific purposes. The remainder of fund balance is *nonspendable* to indicate that it is not available for new spending because it has already been spent for inventory of supplies and prepaid items.

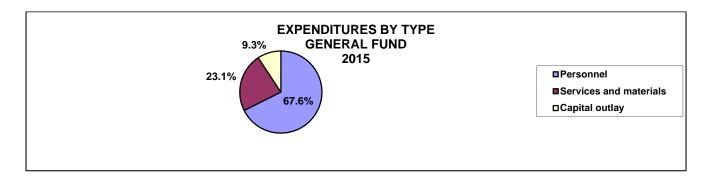


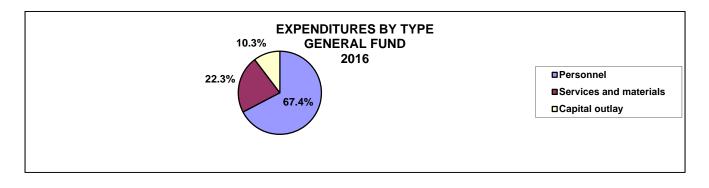
The general fund is the chief operating fund of the Library. At the end of the current fiscal year, unassigned fund balance of the general fund was \$1,150,027, and assigned fund balance was \$414,472, while the total fund balance was \$2,055,392. As a measure of the general fund's liquidity, it may be useful to compare both unassigned and assigned fund balances and total fund balance to total fund expenditures. Unassigned and assigned fund balance represents 10.0 percent, (up from 8.2 percent in 2015), of total general fund expenditures, while total fund balance represents 13.1 percent, (up from 9.5 percent in 2015), of that same amount. Unassigned and assigned fund balances are combined for this analysis because 100 percent of the assigned fund balance is designated to finance fiscal year 2017 expenditures.

The Library's general fund balance increased \$546,171 during the current fiscal year. The increase was primarily due to an increase in the County appropriation and Education Lottery receipts along with significant personnel vacancies, including the Executive Director position for five months of the fiscal year.









GOVERNMENTAL FUNDS BUDGETARY HIGHLIGHTS

Original Budget Compared to Final Budget

Over the course of the year, the Library Board of Trustees amended the Library budget due to a change in County policy to discontinue including funding of County owned vehicles used in Library operations in the Library's budget. This resulted in a reduction of \$90,000 in the Library's capital outlay budget.

Final Budget Compared to Actual Results

Actual revenues were \$154,048, or 1 percent, greater than estimated revenues. The most significant difference was the unexpected receipt of \$121,210 in funding from the State's Education Lottery Unclaimed Funds program.

Total actual expenditures were \$908,788, or 5.5 percent, less than the final budget. Personnel costs were \$460,651 under budget due to significant vacancies, including the Executive Director position for five months of the fiscal year. Information resources were \$295,800 under budget primarily due to timing of planned new services. Several other expenditure categories had spending levels less than forecasted.

CAPITAL ASSET AND DEBT ADMINISTRATION

Capital Assets

The Library's investment in capital assets as of June 30, 2016, amounts to \$3,463,143 (net of accumulated depreciation). This investment in capital assets includes equipment, furnishings, and library materials. The total decrease in the Library's investment in capital assets for the current fiscal year was 3.0 percent.

CHARLESTON COUNTY LIBRARY'S CAPITAL ASSETS

(Net of depreciation)

| | 2016 | <u>2015</u> |
|---|--------------|-------------|
| En la constant de la formieté de la const | <u>2016</u> | (restated) |
| Equipment and furnishings | \$ 152,896 | \$ 177,804 |
| Library materials | 3,299,247 | 3,382,633 |
| Artwork (not subject to depreciation) | 11,000 | 11,000 |
| Total | \$ 3,463,143 | \$3,571,437 |
| | | |

Major capital asset events during the current fiscal year included the following:

- Prior year library materials were restated to include charges paid to vendors for preparing materials for inclusion in the Library's collection.
- Additional library materials were acquired for \$1,597,351, while materials totaling \$6,331,418 with accumulated depreciation of \$6,331,418 were removed.
- Computer network equipment was for \$18,597.
- Depreciation expense of \$1,724,242 was recognized in the government-wide financial statements.

Additional information on the Library's capital assets can be found in the notes immediately following the fund financial statements.

Long-Term Debt

At the end of the fiscal year, the Library had total long-term debt of \$1,288,374. This debt consisted of compensated absences and capital leases as shown below.

CHARLESTON COUNTY LIBRARY'S OUTSTANDING DEBT

| | <u>2016</u> | <u>2015</u> |
|----------------------|--------------|--------------|
| Compensated absences | \$ 1,153,606 | \$ 1,143,010 |
| Capital leases | 134,768 | 166,783 |
| Total | \$ 1,288,374 | \$ 1,309,793 |

ECONOMIC FACTORS AND NEXT YEAR'S BUDGET

The following economic factors currently affect the Library and were considered in developing the 2016-2017 fiscal year budget.

- The county appropriation is expected to be 2.8 percent, or \$423,164, greater than fiscal year 2016.
- State aid will increase for fiscal year 2017 from \$1.25 per capita to \$1.50, or \$525,313.
- Education Lottery funding is not expected.
- Total budgeted expenditures are 2.4 percent greater than 2016. Primary increases are employee benefits and information technology projects.
- A referendum passed in November 2014 for an expansion and renovation of Library facilities. Two new positions are funded for the second half of fiscal year 2017. Significant increases are anticipated for the fiscal year 2018 budget.

At June 30, 2016, the unrestricted fund balance in the general fund was \$1,564,499. The Board of Trustees has assigned \$414,472 of the fund balance of the general fund to maintain the Library's current level of service for fiscal year 2017.

REQUESTS FOR INFORMATION

This financial report is designed to provide a general overview of the Library's finances and demonstrate the Library's accountability for the money it receives. Questions concerning any of the information provided in this report or requests for additional financial information should be addressed to the Finance Director, *Charleston County Library*, 68 Calhoun Street, Charleston, SC 29401.

BASIC FINANCIAL STATEMENTS

CHARLESTON COUNTY LIBRARY (A Component Unit of Charleston County, South Carolina) STATEMENT OF NET POSITION JUNE 30, 2016

| | Governmental Activities |
|---|----------------------------|
| ASSETS | |
| Cash and cash equivalents | \$ 2,370,827 |
| Receivables | 103,135 |
| Inventory of supplies | 38,409 |
| Prepaid expenditures | 452,484 |
| Capital assets | |
| Artwork and other non-depreciable assets | 11,000 |
| Other capital assets, net of accumulated depreciation | 3,452,143 |
| Total assets | 6,427,998 |
| DEFERRED OUTFLOWS OF RESOURCES | |
| Pension contributions made subsequent to measurement date | 796,308 |
| Differences between expected and actual experience | 692,729 |
| | i |
| Total deferred outflows of resources | 1,489,037 |
| LIABILITIES | |
| Accounts payable | 336,311 |
| Accrued payroll, benefits, and payroll taxes payable | 451,088 |
| Unearned revenues | 14,047 |
| Long-term liabilities | |
| Due within one year | 37,096 |
| Due in more than one year | 1,251,278 |
| Net pension liability | 15,393,713 |
| Total liabilities | 17,483,533 |
| DEFERRED INFLOWS OF RESOURCES | |
| Net differences between projected and actual earnings on pension plan investments | 27,529 |
| Total deferred inflows of resources | 27,529 |
| NET POSITION | |
| Net investment in capital assets | 3,328,375 |
| Restricted for special programs | 108,017 |
| Unrestricted | (13,030,419) |
| | · · · · · |
| TOTAL NET POSITION | \$ (9,594,027) |

CHARLESTON COUNTY LIBRARY (A Component Unit of Charleston County, South Carolina) STATEMENT OF ACTIVITIES YEAR ENDED JUNE 30, 2016

| | Governmental Activities |
|---|--|
| EXPENSES Personnel services - salaries, wages, and employee benefits Purchased services and materials Depreciation | \$ 10,965,403 3,669,415 1,724,242 |
| Total expenses | 16,359,060 |
| PROGRAM REVENUES Charges for services Operating grants and contributions Capital grants and contributions Total program revenues Net program expense | 479,201 15,403,716 558,971 16,441,888 (82,828) |
| Change in net position | 82,828 |
| Beginning of year, as restated | (9,676,855) |
| End of year | \$ (9,594,027) |

CHARLESTON COUNTY LIBRARY (A Component Unit of Charleston County, South Carolina) NON-GOVERNMENTAL DISCRETELY PRESENTED COMPONENT UNIT STATEMENT OF FINANCIAL POSITION DECEMBER 31, 2015

| | C | ends of the harleston nty Library |
|--|----|---|
| ASSETS Cash and cash equivalents Inventory of supplies | \$ | 164,935 7,819 |
| TOTAL ASSETS | \$ | 172,754 |
| LIABILITIES AND NET ASSETS LIABILITIES | | |
| Deferred membership dues Accrued expenses | \$ | 7,390 718 |
| TOTAL LIABILITIES | | 8,108 |
| NET ASSETS Unrestricted | | |
| Undesignated | | 164,646 |
| Total unrestricted | | 164,646 |
| TOTAL NET ASSETS | | 164,646 |
| TOTAL LIABILITIES AND NET ASSETS | \$ | 172,754 |

CHARLESTON COUNTY LIBRARY (A Component Unit of Charleston County, South Carolina) NON-GOVERNMENTAL DISCRETELY PRESENTED COMPONENT UNIT STATEMENT OF ACTIVITIES YEAR ENDED DECEMBER 31, 2015

| | Friends of the Charleston County Library |
|--|--|
| CHANGES IN UNRESTRICTED NET ASSETS | |
| Support and revenue | |
| Book and merchandise sales | \$ 156,576 |
| Donated facilities | 38,269 |
| Membership dues | 24,957 |
| Contributions | 28,246 |
| Special events | 4,802 |
| Other | 225 |
| TOTAL UNRESTRICTED SUPPORT AND REVENUE | 253,075 |
| EXPENSES | |
| Program services | 118,924 |
| Management and general | 37,271 |
| Fundraising | 93,747 |
| | |
| TOTAL EXPENSES | 249,942 |
| CHANGE IN UNRESTRICTED NET ASSETS | 3,133 |
| NET ASSETS | |
| Beginning of year | 161,513 |
| | |
| End of year | \$ 164,646 |

CHARLESTON COUNTY LIBRARY (A Component Unit of Charleston County, South Carolina) BALANCE SHEET – GOVERNMENTAL FUNDS JUNE 30, 2016

| ASSETS | General | Other Governmental Funds | Total Governmental Funds |
|--|--------------|--------------------------------|-----------------------------------|
| Cash and cash equivalents | \$ 2,370,827 | \$ - | \$ 2,370,827 |
| Receivables | 40,700 | ۰ <u>-</u> 62,435 | ³ 2,370,827 103,135 |
| Due from other funds | 40,700 | 120,554 | 120,554 |
| | - | 120,004 | , |
| Inventory of supplies, at cost | 38,409 | - | 38,409 |
| Prepaid expenditures | 452,484 | | 452,484 |
| TOTAL ASSETS | \$ 2,902,420 | \$ 182,989 | \$ 3,085,409 |
| LIABILITIES AND FUND BALANCES Liabilities | | | |
| Accounts payable | \$ 336,311 | \$ - | \$ 336,311 |
| Accrued payroll, benefits, and | | | |
| payroll taxes payable | 451,088 | - | 451,088 |
| Due to other funds | 59,629 | 60,925 | 120,554 |
| Unearned revenues | | 14,047 | 14,047 |
| Total liabilities | 847,028 | 74,972 | 922,000 |
| Fund balances | | | |
| Nonspendable | 490,893 | - | 490,893 |
| Restricted | _ | 108,017 | 108,017 |
| Assigned | 414,472 | - | 414,472 |
| Unassigned | 1,150,027 | | 1,150,027 |
| Total fund balances | 2,055,392 | 108,017 | 2,163,409 |
| TOTAL LIABILITIES AND FUND BALANCES | \$ 2,902,420 | \$ 182,989 | \$ 3,085,409 |

CHARLESTON COUNTY LIBRARY (A Component Unit of Charleston County, South Carolina) RECONCILIATION OF THE BALANCE SHEET – GOVERNMENTAL FUNDS TO THE STATEMENT OF NET POSITION JUNE 30, 2016

| Total governmental fund balances | | \$ | 2,163,409 |
|--|------------------------------|----|--------------|
| Amounts reported for governmental activities in the statement of net position are different because of the following: | | | |
| Capital assets used in governmental activities are not financial therefore, are not reported in the funds: | resources and, | | |
| Cost of capital assets Accumulated depreciation | \$16,461,518 (12,998,375) | | 3,463,143 |
| Other long term assets related to pension expense are not available expenditures and are, therefore, not reported or are deferred in the f | to pay for current | | |
| Contributions made subsequent to measurement date Differences between expected and actual experience | \$ 796,308 692,729 | | 1,489,037 |
| Long-term liabilities, including capital leases payable, accrued annu pension liabilities, are not due and payable in the current period ar not reported in the funds: | | | |
| Accrued annual leave | \$ (1,153,606) | | |
| Capital leases | (134,768) | | (40,000,007) |
| Net pension liabilities | (15,393,713) | | (16,682,087) |
| Other long term liabilities related to pension expense do not consume resources and are, therefore, not reported in the funds: | e current financial | | |
| Investment earnings on retirement plan fiduciary held as | ssets | | (27,529) |
| Net position of governmental activities | | \$ | (9,594,027) |

CHARLESTON COUNTY LIBRARY (A Component Unit of Charleston County, South Carolina) STATEMENT OF REVENUES, EXPENDITURES AND CHANGES IN FUND BALANCES – GOVERNMENTAL FUNDS YEAR ENDED JUNE 30, 2016

| | General | Other Governmental Funds | Total Governmental Funds |
|---|-----------------------|--------------------------------|--------------------------------|
| REVENUES | | | |
| Intergovernmental revenues | * 404 040 | ^ | ¢ 404.040 |
| Lottery funds | \$ 121,210 427,761 | \$ - | \$ 121,210 427 761 |
| State aid income | 437,761 15,091,224 | - | 437,761 15,091,224 |
| County appropriation Federal pass-thru grants | 15,091,224 | - 20,512 | 20,512 |
| Fines | 330,878 | 20,512 | 330,878 |
| Miscellaneous income | 000,010 | | 000,070 |
| E-Rate reimbursement | 39,233 | _ | 39,233 |
| Copy machine charges | 107,798 | - | 107,798 |
| Unrestricted donations | - | 9,572 | 9,572 |
| Private donations and other governmental grants | 22,573 | - | 22,573 |
| Restricted contribution from component unit | - | 113,223 | 113,223 |
| Restricted donations | - | 104,246 | 104,246 |
| Restricted other revenue | | 8,252 | 8,252 |
| TOTAL REVENUES | 16,150,677 | 255,805 | 16,406,482 |
| EXPENDITURES Current Personnel services - salaries, wages, and employee benefits | 10,534,382 | | 10,534,382 |
| Purchased services and materials | 3,489,582 | 211,848 | 3,701,430 |
| Capital outlay | 1,615,948 | - | 1,615,948 |
| TOTAL EXPENDITURES | 15,639,912 | 211,848 | 15,851,760 |
| EXCESS OF REVENUES OVER | | | |
| (UNDER) EXPENDITURES | 510,765 | 43,957 | 554,722 |
| OTHER FINANCING SOURCES | | | |
| Insurance proceeds | 35,406 | | 35,406 |
| TOTAL OTHER FINANCING SOURCES | 35,406 | | 35,406 |
| NET CHANGE IN FUND BALANCES | 546,171 | 43,957 | 590,128 |
| FUND BALANCE Beginning of year | 1,509,221 | 64,060 | 1,573,281 |
| | 1,000,221 | 04,000 | 1,070,201 |
| End of year | \$ 2,055,392 | \$ 108,017 | \$ 2,163,409 |

CHARLESTON COUNTY LIBRARY (A Component Unit of Charleston County, South Carolina) RECONCILIATION OF THE STATEMENT OF REVENUES, EXPENDITURES, AND CHANGES IN FUND BALANCES – GOVERNMENTAL FUNDS TO THE STATEMENT OF ACTIVITIES YEAR ENDED JUNE 30, 2016

| Net change in fund balances - total governmental funds | \$ 590,128 |
|--|---------------|
| Amounts reported for governmental activities in the statement of activities are different because: | |
| Governmental funds report capital outlays as expenditures. However, in the statement of activities, the cost of those assets is allocated over their estimated useful lives and reported as depreciation expense. This is the amount by which depreciation (\$1,724,242) exceeded capital outlays (\$1,615,948) in the current period. | (108,294) |
| The issuance of long-term debt (e.g., bonds, leases) provides current financial resources to governmental funds, while the repayment of the principal of long-term debt consumes the current financial resources of governmental funds. Neither transaction, however, has any effect on net position. The effect of the difference in the treatment of capital leases is as follows: | |
| Repayment of principal | 32,015 |
| Some expenses reported in the statement of activities do not require the use of current financial resources and, therefore, are not reported as expenditures in the governmental funds. The details are as follows: | |
| The increase in annual leave payable decreases net position. Annual leave payable is not due and payable in the current period and, therefore, not reported in the funds. | (10,596) |
| Pension expense that is related to net pension liability as recorded in the statement of activities is based on the Library's proportionate share of pension expense of the retirement system as a whole, whereas pension expense recorded in the funds are based on the use of financial resources (e.g. required contributions). Thus the change in net position differs from the change in fund balance by the amount by which the Library's proportionate share of pension expense exceeds actual contributions. | (420,425) |
| | |
| Change in net position of governmental activities | \$ 82,828 |

I. SUMMARY OF SIGNIFICANT ACCOUNTING POLICIES

A. Organization

The Charleston County Library System was established by the South Carolina Legislature in 1979 as part of the Charleston County Government and subsequently was named the **Charleston County Library**, **Charleston, South Carolina** (the Library). The Library is a continuation of the original library system which was established in 1930. Its primary purpose is to provide public library services to the citizens of Charleston County (the County) through the operation of branch libraries located throughout the County and a bookmobile service operated throughout rural Charleston County, South Carolina. The Library is governed by an eleven member Board of Trustees as appointed by Charleston County Council. The Library operates a headquarters, five regional branches, and ten other smaller branches.

| Mr. Andy Brack – Chairperson | December 2016 |
|----------------------------------|---------------|
| Mr. Steven E. Clem – Vice Chair | December 2018 |
| Ms. Susan Strunk – Treasurer | December 2017 |
| Ms. Maya Hollinshead – Secretary | December 2017 |
| Ms. Janet Segal | December 2016 |
| Ms. Rosemary Manigault | December 2016 |
| Mr. Ed Fava | December 2018 |
| Ms. Margaret Reider | December 2017 |
| Mr. Peter A. McKellar, III | December 2018 |
| Mr. Troy Strother | December 2016 |
| Mr. Brian Norris | December 2017 |

B. Reporting Entity

The financial statements of the Library include all of the integral parts of the Library operations. The Library adopted GASB Statement No. 61, *The Financial Reporting Entity* (GASB 61) and applied that criterion to determine whether any organization should be included in the Library's reporting entity. Based on the criteria of GASB 61, management has determined that the Friends of the Charleston County Library (the Friends) meets the criteria to be included in the Library's financial statements as a discretely presented component unit. The Friends is a legally separate entity, and the Library does not appoint the board of directors. The Library is not financially responsible for the Friends. There is no legal obligation for the Library to provide any funding, nor to pay any debts. Therefore, the Friends does not meet the financial benefit or burden relationship. However, the Library believes it would be misleading to exclude the Friends from the statements of the Library since the Friends provides funding directly to the Library and no one else and, therefore, has included the Friends as a discretely presented component unit.

The Friends is a nonprofit corporation that was incorporated in September 1982 under the laws of the State of South Carolina to provide financial support for the Charleston County Library. The Friends reports its financial results on a calendar year basis. Copies of the Friends separately issued financial statements can be obtained by sending a request to the following address: Friends of the Charleston County Library, 68 Calhoun Street, Charleston, South Carolina.

The Friends reports under Financial Accounting Standards Board (FASB) standards. Because the Friends is deemed not to be a governmental entity and uses a different reporting model, its balances and transactions are reported on separate financial statements (pages 17 and 18). As such, certain revenue recognition criteria and presentation features are different from GASB revenue recognition criteria and presentation features have been made to the Friends' financial information in the Library's financial reporting entity for these differences.

B. Reporting Entity (Continued)

The Library is considered to be a component unit of the Charleston County Government because of the significance of its operational and financial relationship with the County. The County appoints the Board of Trustees, can significantly influence operations, and provides substantial financial support to the Library. Additionally, County Council approves the Library's budget and bonded indebtedness for the benefit of the Library. Therefore, the Library is included in the financial statements of the County.

Resource flows (except those that affect the statement of net position/balance sheet only, such as loans and repayments) between a primary government and its discretely presented component units are reported as external transactions—that is, as revenues and expenses.

C. Funding Sources

The Library receives an appropriation from the County for general operations as well as payment by the County of certain overhead costs for items such as rent-free use of space and vehicles and issuance of bonded indebtedness.

The Library receives funds from the State of South Carolina through an Annual State Aid Agreement and various supplemental funds and grants. The State also acts as a flow-through organization for various federal funds.

The Library generates relatively small amounts of revenue from library operations such as gifts, memorials, copies, fines, and other small user fees.

The Library receives funds from private donations, fundraising, and grants from various not-for-profit entities.

D. Basis of Presentations

Government-wide Statements:

The government-wide financial statements (i.e., the statement of net position and the statement of activities) report information on all of the non-fiduciary activities of a primary government and its component units. For the most part, the effect of interfund activity has been removed from these statements. Governmental activities, which normally are supported by taxes and intergovernmental revenues, are reported separately from business-type activities which rely to a significant extent on fees and charges for support. Likewise, the primary government is reported separately from certain legally separate component units for which a primary government is financially accountable. As of June 30, 2016, the Library has no business-type activities.

The statement of activities demonstrates the degree to which the direct expenses of a given function or segment is offset by program revenues. Direct expenses are those that are clearly identifiable with a specific function or segment. *Program revenues* include 1) charges to customers or applicants who purchase, use, or directly benefit from goods, services, or privileges provided by a given function or segment; and 2) grants and contributions that are restricted to meeting the operational or capital requirements of a particular function or segment. Taxes and other items, such as interest income, not properly included among program revenues are reported instead as *general revenues*.

D. Basis of Presentations (Continued)

Fund Financial Statements:

The accounts of the Library are organized on the basis of funds, each of which is considered a separate accounting entity. The operations of each fund are accounted for with a separate set of self-balancing accounts that comprise its assets, liabilities, fund equity, revenues, and expenditures. Fund accounting segregates funds according to their intended purposes and is used to aid management in demonstrating compliance with finance-related legal and contractual provisions. The minimum number of funds is maintained consistent with legal and managerial requirements. When applicable, separate financial statements are provided for governmental funds, proprietary funds, and fiduciary funds even though the latter are excluded from government-wide financial statements. Major individual governmental funds and major individual proprietary funds are reported as separate columns in fund financial statements when applicable. As of June 30, 2016, the Library has no proprietary or fiduciary funds.

The Library reports the following major governmental funds:

The General Fund is the government's primary operating fund. It accounts for all financial resources of the Library except those required to be accounted for in another fund.

Additionally, the Library reports the following nonmajor funds:

The special revenue funds account for the revenue sources that are legally restricted to expenditures for specific purposes. Certain federal and state grant proceeds and private foundation restricted donations are accounted for in special revenue funds.

During the course of operations, the government has activity between funds for various purposes. Any residual balances outstanding at year end are reported as due from/to other funds and advances to/from other funds. While these balances are reported in fund financial statements, certain eliminations are made in the preparation of the government-wide financial statements.

E. Measurement Focus and Basis of Accounting

The basic financial statements of the Library have been prepared in conformity with generally accepted accounting principles as applied to governmental agencies. The Governmental Accounting Standards Board (GASB) is the accepted standard setting body for establishing governmental accounting and financial reporting principles.

Government-wide financial statements are reported using the economic resources measurement focus and the accrual basis of accounting. Revenues are recorded when earned, and expenses are recorded when a liability is incurred regardless of the timing of related cash flows. Nonexchange transactions, in which the Library gives (or receives) value without directly receiving (or giving) equal value in exchange, include grants and donations. Revenue from grants and similar items are recognized as revenue as soon as all eligibility requirements imposed by the provider have been met.

Governmental fund financial statements are reported using the current financial resources measurement focus and the modified accrual basis of accounting. Revenues are recognized as soon as they are both measurable and available. Revenues are considered to be available when they are collectible within the current period or soon enough thereafter to pay liabilities of the current period. For this purpose, the government considers revenues to be available if they are collected within 60 days of the end of the current fiscal period. The Library's e-rate reimbursement, reported as miscellaneous revenue, is susceptible to accrual under this policy. Expenditures generally are recorded when a liability is incurred as under accrual accounting. However, debt service expenditures, as well as expenditures related to compensated absences and claims and judgments, are recorded only when payment is due.

E. Measurement Focus and Basis of Accounting (Continued)

General capital asset acquisitions are reported as expenditures in governmental funds. Proceeds of general long-term debt and acquisitions under capital leases are reported as other financing sources.

F. Assets, Liabilities, and Net Position/Fund Balance

Deposits and investments

The Library considers cash on hand, demand deposits, and short-term investments with original maturities of three months or less from the date of acquisition to be cash and cash equivalents.

Inventory of supplies

Inventory consists of various supplies used in the operation of the Library. Inventory is valued at the lower of cost or market using the first-in – first-out method. The Library uses the consumption method of accounting to record inventory under which the cost of inventory is recorded as an expenditure when consumed rather than when purchased.

Prepaids

Expenditures for maintenance contracts and periodical subscriptions which reflect costs attributable to future accounting periods are recorded as prepaid items in both the government-wide and fund financial statements. The cost of prepaid items is recorded as expenditures/expenses when consumed rather than when purchased.

Receivables

Accounts receivable in the amount of \$103,135 is reported. Of this amount, \$60,925 consists of amounts due from the Friends of the Charleston County Library, a component unit, for contributions in support of incurred program expenditures. The remaining \$42,210 consists of amounts due from state and local governments for grant reimbursements. Receivables are shown net of an allowance for doubtful accounts, which is estimated based on professional judgment and historical information. Management determined that an allowance was not necessary at June 30, 2016.

Capital assets

Capital assets, which include artwork, other non-depreciable assets, library materials, equipment, and furnishings, are reported in the government-wide financial statements. With the exception of library materials, capital assets are defined by the Library as assets with an initial individual cost of more than \$5,000 (amount not rounded) and an estimated useful life in excess of two years. Such assets are recorded at historical cost or estimated historical cost if purchased or constructed. Donated capital assets are recorded at estimated fair value at the date of donation. Collections of library materials, such as books, video tapes, compact discs, digital video discs, and audio books, are capitalized and included with equipment in the financial statements. The fees incurred to ready the library materials to be placed in circulation are included in the cost of the materials. Annual periodical subscriptions are not capitalized. Electronic resources (E-Books, downloadable audio, etc.) are not capitalized because the Library does not own these resources.

The costs of normal maintenance and repairs that are exhaustible or that do not add to the value of the asset or materially extend assets lives are not capitalized. Because periodicals do not have a useful life beyond the year of purchase, the Library has not capitalized them.

F. Assets, Liabilities, and Net Position/Fund Balance (Continued)

Capital assets of the Library, with the exception of artwork and other non-depreciable assets, are depreciated using the straight line method over the following estimated useful lives:

| Assets | Years |
|---------------------------|-------|
| Library materials | 5 |
| Equipment and furnishings | 4-10 |

Compensated absences

It is the Library's policy to permit employees to accumulate earned but unused vacation and sick pay benefits. There is no liability for unpaid accumulated sick leave since the Library does not have a policy to pay any amounts when employees separate from service with the Library. All vacation pay is accrued when incurred in the government-wide financial statements. A liability for these amounts is reported in governmental funds only if they have matured; for example, as a result of employee resignations and retirements.

Long-term obligations

In the government-wide financial statements, long-term obligations are reported as liabilities in the applicable governmental activities.

Postemployment benefits

Postemployment benefits for the employees of the Charleston County Library are the liability of Charleston County. As a component unit of the County, the Library's employees were included in the actuary study as required by GASB 45 "Accounting and Financial Reporting by Employers for Postemployment Benefits other than Pensions." A separate study was not performed for the Library's employees. As such, the County requires the Library to fund the Library's estimated portion of the County's liability at 4.25% of budgeted salaries.

Descriptive information of the plan and the County's expense and liability can be obtained from the Charleston County Finance office at the Lonnie Hamilton, III Public Service Building, 4045 Bridge View Drive, North Charleston, South Carolina 29405 or at (843) 958-4600.

Contributed facilities

The Library occupies, without charge, certain buildings owned by the County, Trinity Episcopal Church, and the Towns of Mt. Pleasant, Folly Beach, and Hollywood. The estimated fair rental value of these contributed facilities is not readily determinable and, accordingly, is not recorded as revenue and expenditure.

Contributed services

A substantial number of unpaid volunteers have made significant contributions of their time to assist in the Library's operations. The value of this contributed time (approximately 7,800 hours) is not reflected in these statements since it is not susceptible to objective measurement or valuation.

F. Assets, Liabilities, and Net Position/Fund Balance (Continued)

Gifts received

In the normal course of operations, the Library receives gifts from individuals and non-profit organizations. These gifts may take the form of cash, donated equipment or library materials, and financial support for special projects and staff development. Gifts received in cash are reflected in the Statement of Revenues and Expenditures and Changes in Fund Balances. The value of equipment and library materials donated to the Library is included in the Statement of Activities as capital grants and contributions. The value of such gifts is determined by fair value at the date of donation. Fair value is generally actual cost to the donor if the gifts are made to the Library immediately after acquisition.

Interfund activity

Activities between funds that are representative of lending/borrowing arrangements outstanding at the end of the fiscal year are referred to as either "due to/from other funds" (i.e., the current portion of interfund loans) or "advances to/from other funds" (i.e., the non-current portion of interfund loans). All other outstanding balances between funds are reported as "due to/from other funds."

Deferred Outflows/Inflows of Resources and Unearned Revenue

Deferred Outflows of Resources

In addition to assets, the statement of financial position will sometimes report a separate section for deferred outflows of resources. This separate financial statement element, deferred outflows of resources, represents a consumption of net position that applies to a future period(s) and so will not be recognized as an outflow of resources (expense/ expenditure) until then. The Library may have four items that qualify for reporting in this category, as follows:

- 1. Pension contributions made subsequent to the measurement date which will be recognized as a reduction of the net pension liability in the subsequent year.
- 2. The net difference between the projected and actual earnings on pension plan investments which is deferred and amortized over a closed five-year period.
- 3. The differences between expected and actual experience which is amortized into pension expense beginning in the year the deferral occurs over a closed period equal to the average remaining service lives of all plan participants.
- The changes in proportion and differences between employer contribution and proportionate share of contributions, which will be deferred and amortized over the remaining service lives of all plan participants.

Deferred Inflows of Resources

In addition to liabilities, the Statement of Net Position will sometimes report a separate section for deferred inflows of resources. This separate financial statement element, *deferred inflows of resources*, represents an acquisition of net position that applies to a future period(s) and so will not be recognized as an inflow of resources (revenue) until that time. The Library may have the following items that qualify for reporting in this category:

- 1. The differences between expected and actual experience which is amortized into pension expense beginning in the year the deferral occurs over a closed period equal to the average remaining service lives of all plan participants.
- The changes in proportion and differences between employer contribution and proportionate share of contributions, which will be deferred and amortized over the remaining service lives of all plan participants.

F. Assets, Liabilities, and Net Position/Fund Balance (Continued)

Unearned Revenue

The Library also defers revenue recognition in connection with resources received prior to meeting eligibility requirements (other than time requirements) such as certain grants that have been received but not yet earned.

Pensions

For purposes of measuring the net pension liability, deferred outflows of resources and deferred inflows of resources related to pensions, and pension expense, information about the fiduciary net position of the South Carolina Retirement System (SCRS) and additions to/deductions from the SCRS's fiduciary net position have been determined on the same basis as they are reported by SCRS. For this purpose, benefit payments (including refunds of employee contributions) are recognized when due and payable in accordance with the benefit terms. Investments are reported at fair value.

Net Position/Fund balance

Government-wide statements

Equity is classified as net position and displayed in three components:

- Net investment in capital assets Consists of capital assets including restricted capital assets and capital-related deferred outflows of resources, net of accumulated depreciation and reduced by the outstanding balances of any bonds, mortgages, notes, or other borrowings that are attributable to the acquisition, construction, or improvement of those assets and capital-related deferred inflows of resources.
- 2. Restricted net position Consists of net position with constraints placed on their use either by (1) external groups such as creditors, grantors, contributors, or laws or regulations of other governments; or (2) law through constitutional provisions or enabling legislation.
- 3. Unrestricted net position All other net position that do not meet the definition of "net investment in capital assets" or "restricted."

Net Position Flow Assumption

Sometimes the government will fund outlays for a particular purpose from both restricted (e.g., restricted bond or grant proceeds) and unrestricted resources. In order to calculate the amounts to report as restricted – net position and unrestricted – net position in the government-wide financial statements, a flow assumption must be made about the order in which the resources are considered to be applied. It is the government's policy to consider restricted – net position to have been depleted before unrestricted – net position is applied.

Fund statements

Fund balance classifications are hierarchical and are based primarily on the extent to which the Library is bound to honor constraints on the specific purposes for which amounts in the funds may be spent. The Library classifies and reports amounts in the appropriate fund balance classifications based on this criteria. The Library's accounting and finance policies are used to interpret the nature and/or requirements of the funds and their corresponding assignment of nonspendable, restricted, committed, assigned, or unassigned. Fund balances are classified as follows:

Nonspendable - Amounts that cannot be spent either because they are not in a spendable form, such as inventory or prepaid insurance, or because they are legally or contractually required to be maintained intact.

F. Assets, Liabilities, and Net Position/Fund Balance (Continued)

Net Position/Fund Balance (continued)

Restricted - Amounts that can be spent only for specific purposes because of state or federal laws, or externally imposed conditions by grantors or creditors.

Committed - Amounts constrained to specific purposes pursuant to constraints imposed by formal action (ordinance or resolution) by the Board of Trustees itself. These amounts cannot be used for any other purpose unless the Board removes or changes the specified use by taking the same formal action (ordinance or resolution) that was employed when the funds were originally committed.

Assigned – Amounts the Library intends to use for a specific purpose but do not meet the criteria to be classified as committed. Intent can be expressed by the Board or by an official or body to which the Board delegates the authority. The Board has not delegated such authority as of June 30, 2016. The Board may also assign fund balance as it does when appropriating fund balance to cover a gap between estimated revenue and appropriations in the subsequent year's appropriated budget. Unlike commitments, assignments generally only exist temporarily. In other words, an additional action does not normally have to be taken for the removal of an assignment. Conversely, as discussed above, an additional action is essential to either remove or revise a commitment.

Unassigned - All amounts not included in other spendable classifications.

Fund Balance Flow Assumption

In the governmental funds, the Library's policy is to first apply the expenditure toward restricted fund balance and then to other less restricted classifications – committed and then assigned fund balances before using unassigned fund balance.

Accounting estimates

The preparation of financial statements in accordance with generally accepted accounting principles requires the Library's management to make estimates and assumptions. These estimates and assumptions affect the reported amounts of assets and liabilities and disclosure of contingent assets and liabilities at the date of the financial statements and the reported amounts of revenues and expenditures during the reporting period. Actual results could differ from those estimates. Estimates include depreciation expense and library materials.

Income taxes

The Friends of Charleston County Library is a not-for-profit organization described in Internal Revenue Code Section 501(c) (3) and is exempt from federal income tax under Code Section 501 (a). The Friends are classified as an organization other than a private foundation. In addition, donations to the Friends qualify for the charitable contribution deduction.

II. DETAILED NOTES ON ALL ACTIVITIES AND FUNDS

A. Deposits and Investments

A reconciliation of cash and investments to the amount shown on the Balance Sheet follows:

| Cash on hand | \$ 922 |
|---|-----------------|
| Carrying amount of deposits | 2,369,905 |
| Total cash and cash equivalents - per Balance Sheet | \$ 2,370,827 |

Interest Rate Risk

Interest rate risk is the risk that changes in market interest rates will adversely affect the fair value of an investment. Generally, the longer the maturity of an investment, the greater the sensitivity of its fair value to changes in market interest rates.

The Library does not have a formal investment policy that limits investment maturities as a means of managing its exposure to fair value losses arising from increasing interest rates.

Credit Risk

Credit risk is the risk that an issuer of an investment will not fulfill its obligation to the holder of the investment. This is measured by the assignment of a rating by a nationally recognized statistical rating organization.

State statutes authorize the Library to invest in the following:

- (1) Obligations of the United States and agencies thereof;
- (2) General obligations of the State of South Carolina or any of its political units;
- (3) Savings and loan association deposits to the extent insured by the Federal Depository Insurance Corporation;
- (4) Certificates of deposit and repurchase agreements collateralized by securities of the type described in (1) and (2) above held by a third party as escrow agent or custodian, of a market value not less than the amount of certificates of deposit and repurchase agreements so secured, including interest; and
- (5) No-load open or closed-end management type investment companies or investment trusts registered under the Investment Company Act of 1940, as amended, where the investment is made by a bank or trust company or savings and loan association or other financial institution when acting as trustee or agent for a bond or other debt issue of that local government unit.

In addition, South Carolina State statutes authorize the Library to invest in the South Carolina Local Government Investment Pool (SCLGIP). The SCLGIP is an investment trust fund created pursuant to Section 6-6-10 of the South Carolina Code of Laws, and administered by the State Treasurer, in which public monies under the custody of any political subdivision in excess of current needs may be deposited. The SCLGIP is permitted to purchase obligations of the United States, its agencies and instrumentalities, and any corporation within the United States, if such obligations bear any of the three highest ratings of at least two nationally recognized rating services. The SCLGIP is a 2a7-like pool, which is not registered with the Securities and Exchange Commission (SEC) as an investment company, but has a policy that it will operate in a manner consistent with the SEC's rule 2a7 of the Investment Company Act of 1940. The reported value of the Library's position in the pool, if any, is the same as the fair value of the pool shares.

II. DETAILED NOTES ON ALL ACTIVITIES AND FUNDS (CONTINUED)

A. Deposits and Investments (Continued)

In accordance with Governmental Accounting Standards Board (GASB) Statement No. 31, Accounting and Financial Reporting for Certain Investments and for External Investment Pools, investments are carried at fair value determined annually based upon quoted market prices. The total fair value of the Pool is apportioned to the entities with funds invested on an equal basis for each share owned which are acquired at a cost of \$1.00.

Concentration of Credit Risk

This is the risk of loss attributed to the magnitude of the Library's investment in a single issue. The Library places no limit on the amount the Library may invest in any one issuer.

Custodial Credit Risk – Deposits

In the case of deposits, this is the risk that in the event of a bank failure, the Library's deposits may not be returned to it. The Library does not have a policy for custodial credit risk. However, South Carolina state statutes provide that banks accepting deposits of funds from local government units must furnish an indemnity bond or pledge as collateral obligations of the United States, South Carolina, political subdivisions of South Carolina, the Federal National Mortgage Association, the Federal Home Loan Bank, the Federal Farm Credit Bank, or the Federal Home Loan Mortgage Corporation. On June 30, 2016, the Library's bank balance was \$2,681,455. The financial institution represents that \$750,000 of the balance was covered by the Federal Deposit Insurance Corporation. In addition, the bank balance was collateralized by investments held by the pledging financial institution's trust department or agent in the Library's name. Such investments were valued at \$2,241,642 at June 30, 2016.

Custodial Credit Risk – Investments

For an investment, this is the risk that, in the event of the failure of the counterparty, the Library will not be able to recover the value of its investments or collateral securities that are in the possession of an outside party.

As of June 30, 2016, the Library did not have any investments.

Non-Governmental Discretely Presented Component Unit

The Friends maintains cash and cash equivalent balances in one financial institution. The Federal Deposit Insurance Corporation insures accounts at each institution up to \$250,000 per account owner. At December 31, 2015, the Friends had no uninsured cash and cash equivalent balances.

B. Changes in Capital Assets

Capital asset activity for the year ended June 30, 2016, follows:

| | Balance 6/30/2015 | Restatement* | As Restated | Increases | Decreases | Balance 6/30/2016 |
|--------------------------------|----------------------|--------------|--------------|--------------|---------------------------------------|----------------------|
| Capital assets | | | | | | |
| not being depreciated | | | | | | |
| Artwork | \$ 11,000 | \$- | \$ 11,000 | \$- | \$- | \$ 11,000 |
| Total capital assets | | | | | | |
| not being depreciated | 11,000 | | 11,000 | | | 11,000 |
| Capital assets | | | | | | |
| being depreciated | | | | | | |
| Equipment and furnishings | 2,083,060 | - | 2,083,060 | 18,597 | (11,403) | 2,090,254 |
| Library materials | | | | | · · · · · · · · · · · · · · · · · · · | |
| Books | 13,238,098 | 1,043,822 | 14,281,920 | 1,174,511 | (4,556,448) | 10,899,983 |
| Microfilm | 457,878 | - | 457,878 | 15,327 | - | 473,205 |
| Video tapes | 149,608 | - | 149,608 | - | (143,997) | 5,611 |
| Compact discs | 144,744 | - | 144,744 | - | (64,920) | 79,824 |
| Cassettes | 58,222 | - | 58,222 | - | (57,631) | 591 |
| Digital video discs | 2,535,103 | 232,890 | 2,767,993 | 281,283 | (1,265,705) | 1,783,571 |
| Audio books on CD Rom | 1,156,874 | 77,092 | 1,233,966 | 126,230 | (242,717) | 1,117,479 |
| Subtotal - library materials | 17,740,527 | 1,353,804 | 19,094,331 | 1,597,351 | (6,331,418) | 14,360,264 |
| Total capital assets | | | | | | |
| being depreciated | 19,823,587 | 1,353,804 | 21,177,391 | 1,615,948 | (6,342,821) | 16,450,518 |
| Less accumulated depreciation | | | | | | |
| Equipment and furnishings | (1,905,256) | - | (1,905,256) | (43,505) | 11,403 | (1,937,358) |
| Library materials | | | | | | |
| Books | (11,220,286) | (604,080) | (11,824,366) | (1,227,517) | 4,556,448 | (8,495,435) |
| Microfilm | (399,807) | - | (399,807) | (26,156) | - | (425,963) |
| Video tapes | (149,608) | - | (149,608) | - | 143,997 | (5,611) |
| Compact discs | (144,744) | - | (144,744) | - | 64,920 | (79,824) |
| Cassettes | (58,222) | - | (58,222) | - | 57,631 | (591) |
| Digital video discs | (1,930,441) | (141,017) | (2,071,458) | (334,092) | 1,265,705 | (1,139,845) |
| Audio books on CD Rom | (1,008,795) | (54,698) | (1,063,493) | (92,972) | 242,717 | (913,748) |
| Subtotal - library materials | (14,911,903) | (799,795) | (15,711,698) | (1,680,737) | 6,331,418 | (11,061,017) |
| Total accumulated depreciation | (16,817,159) | (799,795) | (17,616,954) | (1,724,242) | 6,342,821 | (12,998,375) |
| Total capital assets | | | | | | |
| being depreciated, net | 3,006,428 | 554,009 | 3,560,437 | (108,294) | | 3,452,143 |
| Total capital assets, net | \$ 3,017,428 | \$ 554,009 | \$ 3,571,437 | \$ (108,294) | \$- | \$ 3,463,143 |

* Certain categories of library materials were restated to include the cost of processing fees incurred as a part of the cost of readying the library materials for inclusion in the collection available for circulation. See footnote II.F. for further information.

C. Long-Term Liabilities

Lease obligations

In 2015, the Library entered into a capital lease agreement as lessee for financing the acquisition of computer network equipment. This lease agreement qualifies as a capital lease for accounting purposes and, therefore, has been recorded at the present value of their future minimum lease payments as of the inception date. Repayment is budgeted in the general fund.

The carrying value of the assets acquired through capital lease is as follows:

| | vernmental |
|---|---------------------------|
| Computer network equipment Less accumulated depreciation | \$ 166,783 (41,695) |
| Total | \$ 125,088 |

Amortization expense for equipment under capital lease is included in depreciation expense. Interest of \$6,429 was paid on the capital lease for the year ended June 30, 2016.

The future minimum lease obligation and the net present value of these minimum lease payments as of June 30, 2016, was as follows:

| Year ending June 30, | | vernmental Activities |
|---|----|--------------------------|
| 2017 | \$ | 38,443 |
| 2018 | | 38,443 |
| 2019 | | 38,443 |
| 2020 | | 28,835 |
| | | 144,164 |
| Less amount representing interest | | (9,396) |
| Present value of minimum lease payments | | 134,768 |
| Less current portion | | (34,200) |
| Long-term portion of lease | \$ | 100,568 |

Compensated absences

The obligations represent the accumulation of annual leave benefits which are not funded by the current period or prior years' revenue resources. These obligations are funded by the general fund.

C. Long-Term Liabilities (Continued)

Change in Long-term liabilities

Long-term liability activity for the year ended June 30, 2016, is as follows:

| | Balance July 1, 2015 | Additions | Deductions | Balance June 30, 2016 | Due Within One Year |
|---|-------------------------|-----------------|----------------------|--------------------------|------------------------|
| Capital lease obligations Compensated absences | \$ 166,783 1,143,010 | \$ - 680,987 | \$ 32,015 670,391 | \$ 134,768 1,153,606 | \$ 34,200 2,896 |
| Total long-term liabilities | \$ 1,309,793 | \$680,987 | \$ 702,406 | \$ 1,288,374 | \$ 37,096 |

D. Operating lease

In 2012, the Library entered into a lease agreement for non-public use computers. The original lease agreement was for a 36-month period commencing January 2013 with a minimum monthly charge of \$8,468. In February 2014, this lease was extended another 12 months to a total of 48 months ending in January 2017, with a new monthly charge of \$6,866 with payments beginning in March 2014. The total minimum commitment over the term of the lease is \$358,862.

In April 2014, the Library entered into a lease agreement for public use computers. The lease agreement is for a 48-month period commencing May 2014 with a minimum monthly charge of \$7,142 for a total minimum commitment of \$342,816 over the lease term.

In September 2015, the Library entered into an additional lease agreement for computers to be used in the technology labs. The lease agreement is for a 48-month period commencing in December 2015 with a minimum monthly charge of \$2,224 for a total minimum commitment of \$106,752 over the lease term.

Total rent expense associated with the computer leases for the year ended June 30, 2016, is \$222,155. The future minimum lease payments for the leases are as follows:

| Year Ending June 30, | Amount |
|----------------------|------------|
| 2017 | \$ 160,448 |
| 2018 | 98,102 |
| 2019 | 26,686 |
| 2020 | 11,119 |
| | \$ 296,355 |

In addition to these leases, the Library holds other verbal agreements with various parties for the rental of Library branches and equipment. These leases run on a month-to-month basis and are cancelable by either party; one such lease is for copiers and related services. Minimum monthly rental expense for the copier rental and related service agreements is \$10,348. Total rental expense associated with the copier leases for the year ended June 30, 2016, is \$175,860.

E. Equity

The Library has a nonspendable fund balance for inventory and prepaid expenditures, an assigned fund balance for expenditures related to remaining costs for subsequent year expenditures, and a restricted fund balance for grantor/donor related restrictions. Grantor/donor related restrictions are typically restricted for specific uses and do not lapse. The remaining fund balance is unassigned. Changes in the components of governmental funds fund balances for the year are as follows:

| | nspendable | _ <u>R</u> | estricted | | Assigned Ibsequent Years | | |
|--|---------------|------------|-----------|----|--------------------------------|----|-----------|
| | paid Items | B | y donors | Ex | penditures | Ur | nassigned |
| Fund balances, July 1, 2015 | \$ 204,374 | \$ | 64,060 | \$ | 516,665 | \$ | 788,182 |
| Increase (decrease) in asset balance | 286,519 | | - | | - | | (286,519) |
| Receipt of restricted donations and other revenue | - | | 112,498 | | - | | (112,498) |
| Expenditure of restricted donations and other revenue | - | | (68,541) | | - | | 68,541 |
| Receipt of restricted contribution from the Friends | - | | 113,223 | | - | | (113,223) |
| Expenditure of restricted contribution from the Friends | - | | (113,223) | | - | | 113,223 |
| Increase (decrease) in assignment by board | - | | - | | (102,193) | | 102,193 |
| Excess of revenues over (under) expenditures for the year | | | | | | | 590,128 |
| Fund balances, June 30, 2016 | \$ 490,893 | \$ | 108,017 | \$ | 414,472 | \$ | 1,150,027 |

The statement of net position reports \$108,017 of net position restricted by donors for special programs.

F. Restatement of Net Position

During the year management determined that the value of library materials had been understated by the omission of processing fees incurred as a part of the cost of readying the library materials for inclusion in the collection available for circulation, and restated beginning net position as follows:

| Net position, as previously recorded at June 30, 2015 | \$ (10,230,864) |
|---|--------------------|
| Increase in cost of library materials | 1,353,804 |
| Related accumulated depreciation | (799,795) |
| Net position, as restated | \$ (9,676,855) |

See footnote II.B. for further information.

III. OTHER INFORMATION

A. Related Party Transactions

During the year, there were several transactions between the Library and Charleston County (primary government). These transactions were as follows:

| | Amount |
|--|----------------------------|
| Amounts received from the County by the Library: Appropriation (including supplemental appropriation) Reimbursement for flood damage | \$ 15,091,224 35,406 |
| | \$ 15,126,630 |
| Amounts paid to the County by the Library: | |
| Janitorial services | \$ 106,141 |
| Carpet cleaning | 26,832 |
| Workers' compensation | 325,347 |
| OPEB expenditures | 315,101 |
| Insurance coverage - building and contents, liability, | |
| fidelity bond, theft | 98,208 |
| Motor vehicle repairs | 20,432 |
| Motor vehicle fuel charges | 12,453 |
| Other general services | 156,127 |
| Solid Waste User Fee | 12,814 |
| Health, life, and dental insurance | |
| (Library employees covered through County plan) | 951,077 |
| Other minor charges | 1,037 |
| | \$ 2,025,569 |
| Other transactions: | |
| Rent-free use of County-owned | |
| Library buildings and County-owned vehicles | \$ _ |
| | |

* Not determined

Also during the year there were several transactions between the Library and the Friends of the Charleston County Library (a component unit). These transactions were as follows:

| | Amount |
|--|----------------|
| Amounts received from the Friends by the Library: Contributions | \$ 113,223 |
| Contributions from the Friends were used for the following expenses: | |
| Supplies | \$ 34,557 |
| Performers | 40,301 |
| Training and staff development | 9,465 |
| Printing | 9,434 |
| Film licensing fees | 6,271 |
| Special projects | 12,795 |
| Miscellaneous | 400 |
| | \$ 113,223 |
| Other transactions: | |
| Rent-free use of County-owned Library buildings | \$ 38,269 + |

+ This amount is not reflected in the financial statements of the Library. This amount is an estimate arrived at by management. The Charleston Regional Development Alliance has comparable rental space for \$38 per square foot per year. The Friends of the Charleston County Library occupy and use approximately 1,007 square feet of space rent free. This amount does not reflect any utilities.

B. Risk Management

The Library is exposed to various risks of loss related to torts; theft of, damage to, and destruction of assets; errors and omissions and natural disasters. For all of these risks, the Library is insured through the County's participation as a member in the State of South Carolina Insurance Reserve Fund, a public entity risk pool currently operating as a common risk management and insurance program for local governments. The State Insurance Reserve Fund is self-sustaining through member premiums and reinsures through commercial companies for certain claims.

The Library is also subject to risks of loss from providing health, life, accident, dental, and other medical benefits to employees and their dependents. The Library has enrolled substantially all of its eligible employees in the State's health insurance plans through the County's participation in the plans administered by the South Carolina Department of Administration. The State reinsures through commercial companies for these risks. The Library pays contributions to the County Employee Benefits Trust Internal Service Fund which remits the premiums to the State.

In addition, the Library insures against the risk of job-related injury or illness to its employees through the County's workers' compensation internal service fund. The County is self-insured for the first \$100,000 per claim with any excess covered by an insurance policy. Claims processing is administered by the South Carolina Counties Workers' Compensation Trust. The Library contributes to the County's internal service fund at a rate of 4.2% of its budgeted payroll for workers' compensation.

For all of the above risk management programs, the Library has not significantly reduced insurance coverages from the previous year, and settled claims in excess of insurance coverage for the last three years were immaterial. For each of the insurance programs and public entity risk pools in which they participate, the Library has effectively transferred all risks with no liability for unfunded claims.

C. Defined Benefit Pension Plan

The South Carolina Public Employee Benefit Authority ("PEBA"), which was created July 1, 2012, administers the various retirement systems and retirement programs managed by its Retirement Division. PEBA has an 11-member Board of Directors, appointed by the Governor and General Assembly leadership, which serves as co-trustee and co-fiduciary of the systems and the trust funds. By law, the Budget and Control Board (restructured into the Department of Administration on July 1, 2015), which consists of five elected officials, also reviews certain PEBA Board decisions regarding the funding of the South Carolina Retirement Systems ("Systems") and serves as a co-trustee of the Systems in conducting that review.

PEBA issues a Comprehensive Annual Financial Report ("CAFR") containing financial statements and required supplementary information for the Systems' Pension Trust Funds. The CAFR is publicly available through the Retirement Benefits' link on PEBA's website at www.peba.sc.gov, or a copy may be obtained by submitting a request to PEBA, PO Box 11960, Columbia, SC 29211-1960. PEBA is considered a division of the primary government of the state of South Carolina, and therefore, retirement trust fund financial information is also included in the comprehensive annual financial report of the state.

Plan Description

The South Carolina Retirement System ("SCRS"), a cost-sharing multiple-employer defined benefit pension plan, was established effective July 1, 1945, pursuant to the provisions of Section 9-1-20 of the South Carolina Code of Laws for the purpose of providing retirement allowances and other benefits for employees of the state, its public school districts, and political subdivisions.

C. Defined Benefit Pension Plan (Continued)

Membership

Membership requirements are prescribed in Title 9 of the South Carolina Code of Laws. A brief summary of the requirements under the system is presented below.

SCRS - Generally, all employees of covered employers are required to participate in and contribute to the system as a condition of employment. This plan covers general employees and teachers and individuals newly elected to the South Carolina General Assembly beginning with the November 2012 general election. An employee member of the system with an effective date of membership prior to July 1, 2012, is a Class Two member. An employee member of the system with an effective date of membership on or after July 1, 2012, is a Class Three member.

Benefits

Benefit terms are prescribed in Title 9 of the South Carolina Code of Laws. PEBA does not have the authority to establish or amend benefit terms without a legislative change in the code of laws. Key elements of the benefit calculation include the benefit multiplier, years of service, and average final compensation. A brief summary of the benefit terms for the system is presented below.

SCRS - A Class Two member who has separated from service with at least five or more years of earned service is eligible for a monthly pension at age 65 or with 28 years credited service regardless of age. A member may elect early retirement with reduced pension benefits payable at age 55 with 25 years of service credit. A Class Three member who has separated from service with at least eight or more years of earned service is eligible for a monthly pension upon satisfying the Rule of 90 requirement that the total of the member's age and the member's creditable service equals at least 90 years. Both Class Two and Class Three members are eligible to receive a reduced deferred annuity at age 60 if they satisfy the five or eight year earned service requirement, respectively. An incidental death benefit is also available to beneficiaries of active and retired members of employers who participate in the death benefit program.

The annual retirement allowance of eligible retirees or their surviving annuitants is increased by the lesser of 1% or \$500 every July 1. Only those annuitants in receipt of a benefit on July 1 of the preceding year are eligible to receive the increase. Members who retire under the early retirement provisions at age 55 with 25 years of service are not eligible for the benefit adjustment until the second July 1 after reaching age 60 or the second July 1 after the date they would have had 28 years of service credit had they not retired.

Contributions

Contributions are prescribed in Title 9 of the South Carolina Code of Laws. The PEBA Board may increase the SCRS employer and employee contribution rates on the basis of the actuarial valuations, but any such increase may not result in a differential between the employee and employer contribution rate that exceeds 2.9% of earnable compensation for SCRS. An increase in the contribution rates adopted by the Board may not provide for an increase of more than ½ of 1% in any one year. If the scheduled employee and employer contributions provided in statute or the rates last adopted by the Board are insufficient to maintain a 30-year amortization schedule of the unfunded liabilities of the plans, the Board shall increase the contribution rates in equal percentage amounts for the employer and employee as necessary to maintain the 30-year amortization period; and this increase is not limited to ½ of 1% per year.

CHARLESTON COUNTY LIBRARY (A Component Unit of Charleston County, South Carolina) NOTES TO FINANCIAL STATEMENTS JUNE 30, 2016

III. OTHER INFORMATION (CONTINUED)

C. Defined Benefit Pension Plan (Continued)

| | Fiscal year ended June 30, 2015 | Fiscal year ended June 30, 2016 |
|--|---|---|
| Employee Class Two Employee Class Three | 8.00% of earnable compensation 8.00% of earnable compensation | 8.16% of earnable compensation 8.16% of earnable compensation |

Fiscal year ended June 30, 2015 Fiscal year ended June 30, 2016

| Employer Class Two | 10.75% of earnable compensation | 10.91% of earnable compensation |
|-----------------------------------|---------------------------------|---------------------------------|
| Employer Class Three | 10.75% of earnable compensation | 10.91% of earnable compensation |
| Employer Incidental Death Benefit | 0.15% of earnable compensation | 0.15% of earnable compensation |

The Library's actual contributions to SCRS for the year ended June 30, 2016 was \$796,308, which equaled the required contributions.

Actuarial Assumptions and Methods

Actuarial valuations involve estimates of the reported amounts and assumptions about the probability of occurrence of events far into the future. Examples include assumptions about future employment, mortality, and future salary increases. Amounts determined during the valuation process are subject to continual revision as actual results are compared with past expectations and new estimates are made about the future. South Carolina state statute requires that an actuarial experience study be completed at least once in each five-year period. The last experience study was performed on data through June 30, 2010, and the next experience study, performed on data through June 30, 2015, is currently underway.

The most recent annual actuarial valuation reports adopted by the PEBA Board are as of July 1, 2014. The net pension liability of each defined benefit pension plan was therefore determined by the consulting actuary, Gabriel, Roeder, Smith and Company ("GRS"), based on the July 1, 2014, actuarial valuations, using membership data as of July 1, 2014, projected forward to the end of the fiscal year, and financial information of the pension trust funds as of June 30, 2015, using generally accepted actuarial principles. Information included in the following schedules is based on the certification provided by GRS.

The following provides a summary of the actuarial assumptions and methods used in the July 1, 2014, valuations for SCRS.

| | SCRS |
|-------------------------------|------------------------------------|
| Actuarial cost method | Entry age normal |
| Actuarial assumptions: | |
| Investment rate of return | 7.50% |
| Projected salary increases | 3.5% to 12.5% (varies by service)* |
| Benefit adjustments | lesser of 1% or \$500 |
| * Includes inflation at 2.75% | |

C. Defined Benefit Pension Plan (Continued)

The post-retiree mortality assumption is dependent upon the member's job category and gender. This assumption includes base rates which are automatically adjusted for future improvement in mortality using published Scale AA projected from the year 2000. Assumptions used in the July 1, 2014, valuations for SCRS are as follows:

| Former Job Class | Males | Females |
|--------------------------------|-----------------------------------|----------------------------------|
| | RP-2000 Males (with White Collar | RP-2000 Females (with White |
| Educators | adjustment) multiplied by 110% | Collar adjustment) multiplied by |
| | | 95% |
| General Employees and Members | RP-2000 Males multiplied by 100% | RP-2000 Females multiplied by |
| of the General Assembly | RF-2000 Wales multiplied by 100 % | 90% |
| | RP-2000 Males (with Blue Collar | RP-2000 Females (with Blue |
| Public Safety and Firefighters | adjustment) multiplied by 115% | Collar adjustment) multiplied by |
| | | 115% |

Net Pension Liability

The net pension liability (NPL) is calculated separately for each system and represents that particular system's total pension liability determined in accordance with GASB Statement No. 67 less that System's fiduciary net position. The Library's proportional share of the NPL amounts for SCRS is presented below:

| Measurement Period Ended June 30, | Fiscal Year Ended June 30, | SCRS |
|--------------------------------------|-------------------------------|--------------|
| 2014 | 2015 | \$13,579,832 |
| 2015 | 2016 | \$15,393,713 |

The total pension liability is calculated by the Systems' actuary, and each plan's fiduciary net position is reported in the Systems' financial statements. The Library's proportionate share of the net pension liability was calculated on the basis of historical employer contributions. Although GASB 68 encourages the use of the employer's projected long-term contribution effort to the retirement plan, allocating on the basis of historical employer contributions. For the measurement period ended June 30, 2015, the Library's percentage of the SCRS net pension liability was 0.081167%.

Discount Rate

The discount rate used to measure the total pension liability was 7.50%. The projection of cash flows used to determine the discount rate assumed that contributions from participating employers in SCRS will be made based on the actuarially determined rates based on provisions in the South Carolina State Code of Laws. Based on those assumptions, each System's fiduciary net position was projected to be available to make all projected future benefit payments of current plan members. Therefore, the long-term expected rate of return on pension plan investments was applied to all periods of projected benefit payments to determine the total pension liability.

C. Defined Benefit Pension Plan (Continued)

Long-Term Expected Rate of Return

The long-term expected rate of return on pension plan investments for actuarial purposes is based upon the 30 year capital market outlook at the end of the third quarter 2013. The actuarial long-term expected rates of return represent best estimates of arithmetic real rates of return for each major asset class and were developed in coordination with the investment consultant for the Retirement System Investment Commission ("RSIC") using a building block approach, reflecting observable inflation and interest rate information available in the fixed income markets as well as Consensus Economic forecasts. The actuarial long-term assumptions for other asset classes are based on historical results, current market characteristics, and professional judgment.

The RSIC has exclusive authority to invest and manage the retirement trust funds' assets. As co-fiduciary of the Systems, statutory provisions and governance policies allow the RSIC to operate in a manner consistent with a long-term investment time horizon. The expected real rates of investment return, along with the expected inflation rate, form the basis for the target asset allocation adopted annually by the RSIC. For actuarial purposes, the long-term expected rate of return is calculated by weighting the expected future real rates of return by the target allocation percentage and then adding the actuarial expected inflation which is summarized in the following table. For actuarial purposes, the 7.50% assumed annual investment rate of return used in the calculation of the total pension liability is set in statute and includes a 4.75% real rate of return and a 2.75% inflation component.

Lona Term

| | | Expected Arithmetic Real | Expected Portfolio Real Rate of | |
|----------------------------------|-------------------------|-----------------------------|------------------------------------|--|
| Asset Class | Target Asset Allocation | Rate of Return | Return | |
| Short Term | 5.00% | | | |
| Cash | 2.00% | 1.90% | 0.04% | |
| Short Duration | 3.00% | 2.00% | 0.06% | |
| Domestic Fixed Income | 13.00% | | | |
| Core Fixed Income | 7.00% | 2.70% | 0.19% | |
| Mixed Credit | 6.00% | 3.80% | 0.23% | |
| Global Fixed Income | 9.00% | | | |
| Global Fixed Income | 3.00% | 2.80% | 0.08% | |
| Emerging Markets Debt | 6.00% | 5.10% | 0.31% | |
| Global Public Equity | 31.00% | 7.10% | 2.20% | |
| Global Tactical Asset Allocation | 10.00% | 4.90% | 0.49% | |
| Alternatives | 32.00% | | | |
| Hedge Funds (Low Beta) | 8.00% | 4.30% | 0.34% | |
| Private Debt | 7.00% | 9.90% | 0.69% | |
| Private Equity | 9.00% | 9.90% | 0.89% | |
| Real Estate (Broad Market) | 5.00% | 6.00% | 0.30% | |
| Commodities | 3.00% | 5.90% | 0.18% | |
| Total Expected Real Return | 100.00% | | 6.00% | |
| Inflation for Actuarial Purposes | | | 2.75% | |
| Total Expected Nominal Return | | | 8.75% | |

C. Defined Benefit Pension Plan (Continued)

Sensitivity Analysis

The following table presents the proportional net pension liability of the Library calculated using the discount rate of 7.50%, as well as what the Library's net pension liability would be if it were calculated using a discount rate that is 1.00% lower (6.50%) or 1.00% higher (8.50%) than the current rate.

| Sensitivity of the Library's Proportional Share of Net Pension Liability to Changes in the Discount Rate | | | | | | |
|--|------------------------|------------|-------|-----------------------------|------------------------|------------|
| System | 1.00% Decrease (6.50%) | | Curre | nt Discount Rate (7.50%) | 1.00% Increase (8.50%) | |
| SCRS | \$ | 19,407,073 | \$ | 15,393,713 | \$ | 11,591,705 |

Plan Fiduciary Net Position

Detailed information about the Plan's fiduciary net position is available in PEBA's separately issued financial report.

Deferred Outflows (Inflows) of Resources

For the year ended June 30, 2016, the Library recognized pension expense of \$1,218,134. At June 30, 2016, the Library reported deferred outflows (inflows) of resources related to pensions from the following sources:

| | Deferred Outflows of Resources | Deferred Inflows of Resources |
|---|--------------------------------------|-------------------------------------|
| Pension contributions made subsequent to measurement date | \$ 796,308 | \$ - |
| Differences in actual and expected experience | 273,494 | 27,529 |
| Changes in proportion and differences between Library's contributions and proportionate share of contributions | 316,197 | - |
| Net differences between projected and actual earnings on plan | | |
| investments | 103,038 | |
| | \$ 1,489,037 | \$ 27,529 |

The Library reported \$796,308 as deferred outflows of resources related to contributions subsequent to the measurement date which will be recognized as a reduction of the net pension liability in the year ending June 30, 2017. Other amounts reported as deferred outflows (inflows) of resources will be recognized in pension expense in future years. The following schedule reflects the amortization of the Library's proportional share of the net balance of remaining deferred outflows (inflows) of resources at June 30, 2016. Average remaining service lives of all employees provided with pensions through the pension plans at June 30, 2015, measurement date was 4.164 years for SCRS.

C. Defined Benefit Pension Plan (Continued)

| Measurement Period Ending June 30, | Fiscal Year Ending June 30, | SCRS |
|---|-----------------------------|---------------|
| 2016 | 2017 | \$ 165,840 |
| 2017 | 2018 | 165,840 |
| 2018 | 2019 | 71,899 |
| 2019 | 2020 | 261,621 |
| Net Balance of Deferred Outflows / (Inflows) of | Resources | \$ 665,200 |

Payables to the pension plan

At June 30, 2016, the Library reported a payable of \$159,406 for the outstanding amount of contributions to SCRS. The liability will be paid in the normal course of paying year-end obligations.

D. Defined Contribution Pension Plans

Internal Revenue Code Section 457 Plan

The Library offers its employees a deferred compensation plan, offered through the State of South Carolina, created in accordance with Internal Revenue Code Section 457. The plan, available to all regular full-time and part-time employees, permits participants to defer a portion of their salaries until future years. The deferred compensation is not available to the employee or his beneficiaries until termination, retirement, death, disability, or an approved hardship. All amounts of compensation deferred under the plan are held in trust for the contributing employee and are not subject to claims of the employer's general creditors. The plan is administered by the State of South Carolina.

Employee contributions to the 457 plan for the year were \$5,730.

Internal Revenue Code Section 401(k) Plan

The Library also offers its employees participation in a deferred compensation plan offered through the State of South Carolina, created in accordance with Internal Revenue Code Section 401(k). The 401(k) plan has the same eligibility requirements as the 457 plan, although the withdrawal provisions are more lenient under the 401(k) plan. All amounts of compensation deferred under the plan are held in trust for the contributing employee and are not subject to claims of the employer's general creditors. The funds are administered by the State of South Carolina.

Employee contributions to the 401(k) plan for the year were \$154,300.

E. Other Post-employment Benefits

Per the requirements of a local ordinance, the County provides post-retirement health, life, and dental care benefits for certain retirees and their dependents. This plan is a single employer defined benefit plan. The County's regular insurance providers underwrite the retirees' policies. Retirees may not convert the benefit into an in-lieu payment to secure coverage under independent plans. This program is administered and funded by Charleston County. Prior to July 1, 2008, substantially all employees who retired under the state retirement plans were eligible to continue their coverage with the County paying 50% of health insurance premiums, and the retiree paying 100% of life and dental insurance premiums and the remaining 50% of health insurance premiums.

E. Other Post-employment Benefits (Continued)

Effective July 1, 2008, the County modified its post-employment benefits policy to establish minimum years of service requirements with the County or its participating component units as follows:

- 1. Twenty five years of service with the County for a fifty percent of health premium benefit
- 2. Fifteen years of service with the County for a twenty five percent of health premium benefit.

The plan was further modified to reduce the surviving spouse benefit to one year for future retirees who start work with the County January 1, 2009 and later.

Effective July 1, 2016, the County modified its post-employment benefits policy to discontinue the subsidy for retiree health insurance for new hires.

The County estimated post-employment expense for the year ended June 30, 2016 to be \$315,101 or 4.05% of budgeted salaries of \$7,779,107. This amount was withheld from the monthly appropriation from the County to the Library.

F. Funds Held by Coastal Community Foundation

As of June 30, 2016, the Coastal Community Foundation held \$464,827 in the Charleston County Library Fund. The fund was established in November 1983 for the purpose of providing support from earnings on the funds for unusual or innovative programs and services at the Library not normally funded by government appropriation. During the year, no amounts were awarded as grants to the Library. At year-end, \$8,179 is available for grants to the Library.

As of June 30, 2016, the Coastal Community Foundation held \$96,235 in the Roper Foundation Community Wellness Endowment for the Charleston County Library. The endowment was established for the purpose of updating the health education information collection from earnings on the funds. During the year, no amounts were awarded as grants to the Library. At year-end, \$3,635 is available for grants to the Library.

These amounts are not reflected in the Library's financial statements until grants are received by the Library from the Foundation.

G. Commitments and Contingent Liabilities

Grants

The Library receives a substantial amount of support from federal, state, and local governments. A significant reduction in the level of this support, if this were to occur, may have an effect on the Library's programs, activities, and collection materials.

The Library must apply for annual renewal of contracts and grants with the South Carolina State Library. Funding is subject to both increases and decreases at the discretion of the State Library, and some agreements also may be terminated by either party contingent upon certain conditions.

Amounts received or receivable from grantor agencies in previous years are subject to audit and adjustment by grantor agencies. Any disallowed claims, including amounts already collected, could become a liability of the general fund. The amount of program expenditures which may be disallowed by the granting agencies cannot be determined at this time, although the Library expects such amounts, if any, to be immaterial.

H. Pending GASB Pronouncements

GASB Statement No. 73, Accounting and Financial Reporting for Pensions and Related Assets That are Not within the Scope of GASB Statement 68 and Amendments to Certain Provision of GASB Statement 67 and 68. The requirements of this Statement will improve financial reporting by establishing a single framework for the presentation of information about pensions, which will enhance the comparability of pension-related information reported by employers and nonemployer contributing entities. The provisions in Statement 73 are effective for fiscal years beginning after June 15, 2015—except those provisions that address employers and governmental nonemployer contributing entities for pensions that are not within the scope of Statement 68, which are effective for fiscal years beginning after June 15, 2016. The Library will implement the new guidance with the 2017 financial statements.

GASB Statement No. 74, *Financial Reporting for Postemployment Benefit Plans Other Than Pension Plans*. The objective of this Statement is to improve the usefulness of information about postemployment benefits other than pensions (other postemployment benefits or OPEB) included in the general purpose external financial reports of state and local governmental OPEB plans for making decisions and assessing accountability. The provisions in Statement 74 are effective for fiscal years beginning after June 15, 2016. The Library will implement the new guidance with the 2017 financial statements.

GASB Statement No. 75, Accounting and Financial Reporting for Postemployment Benefits Other Than Pensions, establishes new accounting and financial reporting requirements for governments whose employees are provided with OPEB, as well as for certain nonemployer governments that have a legal obligation to provide financial support for OPEB provided to the employees of other entities. The provisions in Statement 75 are effective for fiscal years beginning after June 15, 2017. The Library will implement the new guidance with the 2018 financial statements.

GASB Statement No. 77, *Tax Abatement Disclosures*, requires disclosure of tax abatement information about (1) a reporting government's own tax abatement agreements and (2) those that are entered into by other governments and that reduce the reporting government's tax revenues. The requirements of this Statement are effective for reporting periods beginning after December 15, 2015. The Library will implement the new guidance with the 2017 financial statements.

GASB Statement No. 80, *Blending Requirements for Certain Component Units – An Amendment of GASB Statement No. 14,* requires blending of a component unit incorporated as a not-for-profit corporation in which the primary government is the sole corporate member. The requirements of this Statement are effective for reporting periods beginning after June 15, 2016. The Library will implement the new guidance with the 2017 financial statements.

GASB Statement No. 81, *Irrevocable Split-Interest Agreements*, requires that a government that receives resources pursuant to an irrevocable split-interest agreement recognize assets, liabilities, and deferred inflows of resources at the inception of the agreement. Furthermore, this Statement requires that a government recognize assets representing its beneficial interests in irrevocable split-interest agreements that are administered by a third party, if the government controls the present service capacity of the beneficial interests. This Statement requires that a government recognize revenue when the resources become applicable to the reporting period. The requirements of this statement are effective for financial statements for periods beginning after December 15, 2016, and should be applied retroactively. The Library will implement the new guidance with the 2018 financial statements.

H. Pending GASB Pronouncements (Continued)

GASB Statement No. 82, *Pension issues – an amendment of GASB Statements No. 67, No. 68, and No. 73,* requires the presentation of covered payroll, defined as the payroll on which contributions to a pension plan are based, and ratios that use that measure. This Statement clarifies that payments that are made by an employer to satisfy contribution requirements that are identified by the pension plan terms as plan member contribution requirements should be classified as plan member contributions for purposes of Statement 68. It also requires that an employer's expense and expenditures for those amounts be recognized in the period for which the contribution is assessed and classified in the same manner as the employer classifies similar compensation other than pensions (for example, as salaries and wages or as fringe benefits). The requirements of this Statement are effective for reporting periods beginning after June 15, 2016. The Library will implement the new guidance with the 2017 financial statements.

Management has not yet determined the impact implementation of these standards will have on the Library's financial statements, if any.

I. Subsequent Events

Management has assessed subsequent events through September 27, 2016, the date the financial statements were available to be issued.

REQUIRED SUPPLEMENTARY INFORMATION OTHER THAN MANAGEMENT'S DISCUSSION AND ANALYSIS (UNAUDITED)

CHARLESTON COUNTY LIBRARY (A Component Unit of Charleston County, South Carolina) REQUIRED SUPPLEMENTARY INFORMATION (UNAUDITED) BUDGETARY COMPARISON SCHEDULE – GENERAL FUND (BUDGETARY BASIS) YEAR ENDED JUNE 30, 2016

| | Original Budget | Final Budget | Actual |
|---|--------------------|-----------------|--------------|
| REVENUES | | | |
| Intergovernmental revenues | | | |
| State aid income | \$ 437,761 | \$ 437,761 | \$ 437,761 |
| Lottery funds | - | - | 121,210 |
| County appropriation | 15,072,774 | 15,072,774 | 15,072,774 |
| Supplemental Appropriation - Vehicles | 90,000 | - | - |
| Supplemental Appropriation - Summer Youth | - | - | 18,450 |
| Fines | 337,000 | 337,000 | 330,878 |
| Miscellaneous income | | | |
| Copy machine charges | 99,500 | 99,500 | 107,798 |
| E-Rate reimbursement | 60,000 | 60,000 | 39,233 |
| Other | 25,000 | 25,000 | 57,979 |
| TOTAL REVENUES | 16,122,035 | 16,032,035 | 16,186,083 |
| EXPENDITURES | | | |
| Personnel costs | 10,995,033 | 10,995,033 | 10,534,382 |
| Information resources | 2,581,850 | 2,581,850 | 2,286,050 |
| Utilities | 953,234 | 953,234 | 949,458 |
| Building repairs and maintenance | 655,528 | 655,528 | 629,267 |
| Information technology | 620,400 | 620,400 | 589,483 |
| Other expenditures | 199,037 | 199,037 | 155,646 |
| Copiers and printers | 187,600 | 187,600 | 186,747 |
| Supplies | 121,550 | 121,550 | 101,634 |
| County insurance and risk management | 98,208 | 98,208 | 98,208 |
| Capital outlay - vehicles | 90,000 | , _ | - |
| Motor vehicle expenses | 58,890 | 58,890 | 36,667 |
| Equipment repairs and maintenance | 52,870 | 52,870 | 51,424 |
| Printing | 23,500 | 23,500 | 16,532 |
| Miscellaneous | 1,000 | 1,000 | 4,414 |
| TOTAL EXPENDITURES | 16,638,700 | 16,548,700 | 15,639,912 |
| EXCESS OF REVENUES OVER (UNDER) | · | . <u> </u> | · · · |
| EXPENDITURES | \$ (516,665) | \$ (516,665) | 546,171 |
| FUND BALANCE | | | |
| Beginning of year | | | 1,509,221 |
| End of year | | | \$ 2,055,392 |

The accompanying Notes to Budgetary Comparison Schedule are an integral part of this schedule.

CHARLESTON COUNTY LIBRARY (A Component Unit of Charleston County, South Carolina) REQUIRED SUPPLEMENTARY INFORMATION (UNAUDITED) NOTES TO BUDGETARY COMPARISON SCHEDULE – GENERAL FUND (BUDGETARY BASIS) YEAR ENDED JUNE 30, 2016

Annually, at a time designated by the Charleston County Council, the Library prepares a proposed budget for the General Fund. This budget is what the Board anticipates will be available for the operation of the library system, and is adequate to fund the operation and programs of the library system. Based upon this proposed budget, the funding level for the annual "county appropriation" is approved by County Council. The annual appropriation from Charleston County is only subject to change by the County Administrator or County Council. All appropriations lapse at year end.

The legal level of budgetary control is determined by the Board at the entity level. Expenditures by major category, i.e. personnel, purchased services and materials, are further defined in the budget document. Management of the Library is authorized to make transfers between major expenditure categories. The budget ordinance must be amended by the Board to affect changes in total appropriations.

The budget was amended during the year to reflect a change in Charleston County's budget policy relating to the funding of vehicles designated for Library use.

When the Library budgets for the purchase of library materials, no distinction is made in regards to the capitalizable portion of the library materials. On the Statement of Revenues, Expenditures, and Changes in Fund Balances, items that are capitalized are presented as "Capital outlay." In addition to this difference, financing sources for insurance proceeds received are presented on the budgetary comparison schedule as miscellaneous revenue. Below is a summary of such differences:

| | Statement of Revenues, | | |
|--------------------------------------|------------------------|---------------|-------------|
| | Expenditures, | Budgetary | |
| | and Changes in | Comparison | |
| | Fund Balances | Schedule | Differences |
| Total revenue - general fund | \$ 16,150,677 | \$ 16,186,083 | \$ 35,406 |
| Expenditures | | | |
| Personnel costs | 10,534,382 | 10,534,382 | - |
| Purchased services and materials | 3,489,582 | 5,105,530 | (1,615,948) |
| Capital outlay - library materials | 1,615,948 | | 1,615,948 |
| Total expenditures | 15,639,912 | 15,639,912 | |
| Excess of revenues over expenditures | 510,765 | 546,171 | (35,406) |
| Other financing sources | 35,406 | | 35,406 |
| Net change in fund balance | 546,171 | 546,171 | - |
| Fund Balance Beginning of year | 1,509,221 | 1,509,221 | |
| End of year | \$ 2,055,392 | \$ 2,055,392 | <u>\$</u> - |

CHARLESTON COUNTY LIBRARY (A Component Unit of Charleston County, South Carolina) REQUIRED SUPPLEMENTARY INFORMATION (UNAUDITED) SCHEDULE OF THE LIBRARY'S PROPORTIONATE SHARE OF THE NET PENSION LIABILITY - SOUTH CAROLINA RETIREMENT SYSTEM LAST THREE YEARS

| Year Ended June 30 | Library's proportion of the net pension liability | sha | Library's proportionate share of the net pension liability (asset) | | Library's covered employee payroll | Library's share of the net pension liability (asset) as a percentage of its covered employee payroll | Plan fiduciary net position as a percentage of the total pension liability |
|--------------------------|--|-----|--|----|---|--|--|
| 2016 | 0.0812% | \$ | 15,393,713 | \$ | 7,199,888 | 214% | 57.00% |
| 2015 | 0.0789% | \$ | 13,579,832 | \$ | 7,600,121 | 179% | 59.92% |
| 2014 | 0.0789% | \$ | 14,147,541 | \$ | 7,161,389 | 198% | 56.39% |

Note: The Library implemented GASB 68 during fiscal year 2015, as such only the last 3 years of data are available. Each year, the Library will add an additional year of data until a total of ten years is presented.

CHARLESTON COUNTY LIBRARY (A Component Unit of Charleston County, South Carolina) REQUIRED SUPPLEMENTARY INFORMATION (UNAUDITED) SCHEDULE OF THE LIBRARY'S CONTRIBUTIONS -SOUTH CAROLINA RETIREMENT SYSTEM LAST TEN YEARS

| Year Ended June 30 | r | ctuarially equired ntribution | re ac r | ntributions elative to ctuarially equired ntributions | d | ontribution eficiency (excess) | Library's covered employee payroll | Contributions as a percentage of covered employee payroll |
|--------------------------|----|-------------------------------------|---------------|---|----|--------------------------------------|---|--|
| 2016 | \$ | 796,308 | \$ | 796,308 | \$ | - | \$ 7,199,888 | 11.06% |
| 2015 | \$ | 828,413 | \$ | 828,413 | \$ | - | \$ 7,600,121 | 10.90% |
| 2014 | \$ | 759,107 | \$ | 759,107 | \$ | - | \$ 7,161,389 | 10.60% |
| 2013 | \$ | 729,721 | \$ | 729,721 | \$ | - | \$ 6,884,164 | 10.60% |
| 2012 | \$ | 679,873 | \$ | 679,873 | \$ | - | \$ 7,130,293 | 9.53% |
| 2011 | \$ | 653,680 | \$ | 653,680 | \$ | - | \$ 6,961,443 | 9.39% |
| 2010 | \$ | 652,306 | \$ | 652,306 | \$ | - | \$ 6,946,820 | 9.39% |
| 2009 | \$ | 681,277 | \$ | 681,277 | \$ | - | \$ 7,255,348 | 9.39% |
| 2008 | \$ | 696,167 | \$ | 696,167 | \$ | - | \$ 7,588,819 | 9.17% |
| 2007 | \$ | 552,420 | \$ | 552,420 | \$ | - | \$ 6,736,825 | 8.20% |

GOVERNMENT AUDITING STANDARDS REPORT



Summerville • Charleston • Columbia • Florence • Georgetown • Hilton Head • Myrtle Beach • Pawleys Island • Sumter

Independent Auditors' Report on Internal Control Over Financial Reporting and on Compliance and Other Matters Based on an Audit of Financial Statements Performed in Accordance with Government Auditing Standards

Board of Trustees *Charleston County Library, a Component Unit of Charleston County* Charleston, South Carolina

We have audited, in accordance with the auditing standards generally accepted in the United States of America and the standards applicable to financial audits contained in *Government Auditing Standards*, issued by the Comptroller General of the United States, the financial statements of the governmental activities, the discretely presented component unit, the major fund, and the aggregate remaining fund information of Charleston County Library, a Component Unit of Charleston County, South Carolina, (the Library) as of and for the year ended June 30, 2016, and the related notes to the financial statements, which collectively comprise Library's basic financial statements, and have issued our report thereon dated September 27, 2016. Our report includes a reference to other auditors who audited the financial statements of Friends of the Charleston County Library, the discretely presented component unit, as described in our report on the Library's financial statements. The financial statements of Friends of the Charleston County Library were not audited in accordance with *Government Auditing Standards*, and accordingly, this report does not include reporting on internal control over financial reporting or instances of reportable noncompliance associated with Friends of the Charleston County Library.

Internal Control Over Financial Reporting

In planning and performing our audit of the financial statements, we considered the Library's internal control over financial reporting (internal control) to determine the audit procedures that are appropriate in the circumstances for the purpose of expressing our opinions on the financial statements, but not for the purpose of expressing an opinion on the effectiveness of the Library's internal control. Accordingly, we do not express an opinion on the effectiveness of the Library's internal control.

A *deficiency in internal control* exists when the design or operation of a control does not allow management or employees, in the normal course of performing their assigned functions, to prevent or detect and correct misstatements on a timely basis. A *material weakness* is a deficiency, or a combination of deficiencies, in internal control, such that there is a reasonable possibility that a material misstatement of the entity's financial statements will not be prevented or detected and corrected on a timely basis. A *significant deficiency* is a deficiency, or a combination of deficiencies, in internal control that is less severe than a material weakness, yet important enough to merit attention by those charged with governance.

Our consideration of internal control was for the limited purpose described in the first paragraph of this section and was not designed to identify all deficiencies in internal control that might be material weaknesses or significant deficiencies, and therefore, material weaknesses or significant deficiencies may exist that were not identified. Given these limitations, during our audit, we did not identify any deficiencies in internal control that we consider to be material weaknesses. We did identify certain deficiencies in internal control, described in the accompanying schedule of findings and responses, that we consider to be significant deficiencies: 2016-001.

52 Members SC Association of Certified Public Accountants NC Association of Certified Public Accountants Members Division for CPA Firms, AICPA Members Division for CPA Firms, AICPA

RSM US Alliance provides its members with access to resources of RSM US LLP. RSM US Alliance member firms are separate and independent businesses and legal entities that are responsible for their own acts and omissions, and each are separate and independent from RSM US LLP. RSM US LLP is the U.S. member firm of RSM International, a global network of independent audit, tax, and consulting firms. Members of RSM US Alliance have access to RSM International resources through RSM US LLP but are not member firms of RSM International. Visit rsmus.com/aboutus for more information regarding RSM US LLP and RSM International. The RSM[™] logo is used under license by RSM US LLP. RSM US Alliance products and services are proprietary to RSM US LLP.

Compliance and Other Matters

As part of obtaining reasonable assurance about whether the Library's financial statements are free from material misstatement, we performed tests of its compliance with certain provisions of laws, regulations, contracts, and grant agreements, noncompliance with which could have a direct and material effect on the determination of financial statement amounts. However, providing an opinion on compliance with those provisions was not an objective of our audit, and accordingly, we do not express such an opinion. The results of our tests disclosed no instances of noncompliance or other matters that are required to be reported under *Government Auditing Standards*.

The Library's Response to Findings

The Library's response to the finding identified in our audit is described in the accompanying schedule of findings and responses. The Library's response was not subjected to the auditing procedures applied in the audit of the financial statements, and accordingly, we express no opinion on it.

Purpose of this Report

The purpose of this report is solely to describe the scope of our testing of internal control and compliance and the results of that testing and not to provide an opinion on the effectiveness of the entity's internal control or on compliance. This report is an integral part of an audit performed in accordance with *Government Auditing Standards* in considering the entity's internal control and compliance. Accordingly, this communication is not suitable for any other purpose.

Webster Rogens LLP

Summerville, South Carolina September 27, 2016

CHARLESTON COUNTY LIBRARY (A Component Unit of Charleston County, South Carolina) SCHEDULE OF FINDINGS AND RESPONSES YEAR ENDED JUNE 30, 2016

| <u>Ref #</u> | Department <u>Program/Grant</u> | Finding/Noncompliance |
|--------------|------------------------------------|---|
| 2016-001 | Finance | <u>Criteria</u> : As noted in the prior year, segregation of duties, especially as it pertains to the recording and reconciling of transactions, is necessary to ensure proper safeguarding of assets of the Library. |
| | | <u>Condition</u> : Posting activity to the ledgers is not sufficiently segregated to provide proper internal control. Furthermore, a detailed review of such postings is not being performed by management. |
| | | <u>Cause</u> : The Library has a limited number of personnel to whom accounting tasks can be assigned. A detailed review of journal entries is not being performed by management. |
| | | <u>Effect:</u> The Library has insufficient internal controls to monitor the risk of material misstatements whether due to fraud or error that could result from erroneous or fraudulent journal entries. |
| | | <u>Recommendation</u> : There are internal controls that when effectively designed and implemented can mitigate certain segregation of duty issues. While Library's management has increased their level of detailed review of cash disbursements, payroll journals, and bank reconciliations, there are still improvements that can be made with regard to detailed review of journal entries. |
| | | <u>Management's Response</u> : Management will continue to review finance department internal controls for any cost-effective improvements necessary to ensure the proper safeguarding of assets. While management believes that current controls are sufficient to ensure the proper safeguarding of assets within acceptable levels of risk considering the resources available, additional staff is being sought to increase segregation of finance duties. |